



Supplemental Results

***50th* National Debate Tournament**

**Most Appearances and Qualifiers,
1947-1996**

Top Ten Speakers, 1947-1995

Elimination Brackets, 1947-1995

**Wake Forest University
March 29-April 1, 1996**

**WAKE FOREST
UNIVERSITY**

Most Appearances and Qualifiers, 1947-1996

MOST APPEARANCES AT THE NDT 1947 THRU 1996

1.	KANSAS	45 of 50	(29 Consecutive years)
2.	USC	45	(34)
3.	HARVARD	43	(26)
4.	DARTMOUTH	43	(21)
5.	NORTHWESTERN	40	(15)
6.	AUGUSTANA, IL	38	
7.	BAYLOR	37	(22)
8.	GEORGETOWN	37	(27)
9.	WAKE FOREST	36	(16)
10.	REDLANDS	35	(25)
11.	WAYNE STATE	32	(20)
12.	GEORGE WASHINGTON	31	(9)
13.	PITTSBURGH	30	(11)
14.	UNIVERSITY OF UTAH	29	(22)
15.	UNIVERSITY OF KENTUCKY	27	(13)
16.	EMORY	25	(16)
17.	LOYOLA-MARYMOUNT	25	
18.	WEST GEORGIA	24	(24)
19.	BOSTON COLLEGE	23	(10)
20.	NORTH TEXAS STATE	22	(3)
21.	CSU FULLERTON	21	
22.	UNIVERSITY OF HOUSTON	21	
23.	UNIVERSITY OF IOWA	21	(14)
24.	WEST POINT	21	
25.	NORTH CAROLINA	20	

MOST TEAMS QUALIFIED AT THE N.D.T. 1947 THRU 1996

1.	KANSAS	71	(18 Prior to 2 Teams in 1970)
2.	NORTHWESTERN	70	(14)
3.	DARTMOUTH	64	(17)
4.	HARVARD	63	(17)
5.	USC	63	(18)
6.	GEORGETOWN	58	(10)
7.	REDLANDS	58	(10)
8.	BAYLOR	57	(14)
9.	WAKE FOREST	51	(12)
10.	WAYNE STATE	50	(9)
11.	EMORY	49	(4)
12.	AUGUSTANA, IL	45	(18)
13.	KENTUNCKY	44	(4)
14.	UNIVERSITY OF UTAH	41	(5)
15.	PITTSBURGH	40	(7)

Top 10 Speaker Awards from Past NDTs

<u>Standing</u>	<u>Name</u>	<u>School</u>	<u>Points</u>
-----------------	-------------	---------------	---------------

1949

1	Sayre	Willamette	1016
2	Stollenwerck	Kansas	1016
3	Finn	Notre Dame	1005
4	Kiker	Arizona	1002
5	Newton	Alabama	1001
6	Webb	Baylor	1000
7	Carey	Notre Dame	998
8	Ripley	Navy	996
9	Krebs	George Washinton	994
10	Conboy	Kansas	989

1950

1	Carey	Notre Dame	1001
2	Plisco	Florida	985
3	Stollenweick	Kansas	985
4	Apfelbaum	Florida	979
5	Howard	Eau Claire	977
6	Heinlein	Baylor	972
7	Drum	Southern California	969
7	Markus	Northwestern	969
9	Carter	Southeastern State	965
9	Katz	Pennsylvania	965

1951

1	Spicer	Redlands	1026
2	Wilson	Redlands	1022
3	Clevenger	Baylor	1022
4	Payne	De Pauw	1018
5	Robinson	George Washington	1011
6	Specter	Pennsylvania	1006
7	Dalton	Texas Christian	998
8	Kaiser	Kansas State Teachers	996
9	Shearer	Kansas	995
10	Howard	Kansas State Teachers	984

1952

1	James Wilson	Univ. of Redland	1033
2	Holt Spicer	Univ. of Redlands	1027
3	Robinson	George Washington	1005
4	Brock	Univ. of New Mexico	999
5	Cannon	Baylor Univ.	985
6	Randolph	Ohio State Univ.	981
7	Moorefield	Wake Forest Univ.	978
8	Wallace	San Diego State	978
9	Peterson	St. Olaf College	975
10	Woodman	Univ. of New Mexico	975

1953

1	Anderson	Augustana	1013
2	Raidy	Wisconsin	1011
3	Cheeves	Pepperdine	1002
4	Spiro	Vermont	1000
5	Hall	Louisiana	995
6	Olian	Florida	993
7	Demo	Emporia St.	985
8	Matheny	Emporia St.	983
9	Moorefield	Wake Forest	978
10	Havens	Alabama	977

1954

1	Herzl Spiro	Vermont	1048
2	James Robinson	George Washington	1040
3	Hall	Louisiana	1019
4	Sands	Florida	1014
5	Kearney	Vermont	1013
6	Waddell	Dartmouth	1007
7	Klein	Northwestern	1006
8	Udell	Miami	998
9	Nathan	Northwestern	995
10	Bell	Kansas	984

1955

1	Huber Bell	Kansas	1043
2	Maynard	Southwest Missouri	1040
3	Spiro	Vermont	1025
4	Nathan	Northwestern	1010
5	Waddell	Dartmouth	1008
6	Fields	Kansas	1003
7	Stanton	St. Peters College	1001
7	Flannery	Wilkes College	1001
9	Huffon	Illinois State Normal	997
9	Carwile Leroy	Wake Forest	997

1956

1	Phillip Hubbard	Augustana	
2	Henry Ruf	Macalester	
3	Lanora Owens	Central State	
4	John Lewis	Princeton	
5	Richard Ninneman	Notre Dame	
6	James Kincaid	Harvard	
7	Richard Schiller	Notre Dame	
8	George Walker	U.S. Military Academy	
9	Dennis Holt	Alabama	
10	William Jennett	San Francisco	

1957

1	Patricia Stallings,	Houston	1046
2	Phillip Hubbard	Augustana	1044
3	Jesse Choper	Wilkes	1037
4	Lloyd Weinreg	Dartmouth	1032
5	John Lewis	Princeton (tie)	1027
5	John Martzell	Notre Dame (tie)	1027
7	Charles Connolly	Fordham	1025
8	Harold Messenger	Oklahoma	1018
9	Norman Lefstein	Augustana	1017
10	John Bucholtz	Wilkes	1005

1958

1	Mike Miller	Southern California	1055
2	Phillip Hubbard	Augustana	1033
3	Pat Stallings	Houston	1019
4	John Lewis	Princeton	1016
5	David Bynum	Harvard	1013
6	Leroy Howe	Miami	1010
7	Dick Kirshberg	Northwestern	1009
8	Ronald Snow	Dartmouth	1006
9	James Kincaid	Harvard	1005
9	Ray Nichols	Kansas	1005

1959

1	Jim Ray	U.S. Military Acad.	1041
2	Ray Nicols	Kansas	1038
3	Dave DuBose	Houston	1030
4	Dick Johannesen	Augustana	1019
5	Charles Bush	Wisconsin State	1014
6	Martin Katz	Augustana	1013
7	Don Bowen	Kansas	1012
8	Ben Fegan	U.S. Military Acad.	1010
9	Keith Sanders	Southern Illinois	1003
10	Anthony Roisman	Dartmouth	1002

1960

1	Donald Herrick	William Jewell	1032
2	George Schell	Baylor	1026
3	Anthony Roisman	Dartmouth	1019
4	Saul Baernstein	Dartmouth	1018
4	Richard Smith	Augustana	1018
6	John Raser	San Diego State	1010
7	Frank Harrison	King's College	1007
8	Craig Baumberger	Alabama	993
9	Dennis Hunt	Northwestern	990
10	John Siefkin	Augustana	987

1961

1	George Schell	Baylor	1062
2	Laurence Tribe	Harvard	1044
3	Frank Harrison	King's College	1038
4	Gene Clements	Harvard	1032
5	Craig Baumberger	Alabama	1030
6	Richard Smith	Augustana	1026
7	Clinton Coddington	West Point	1025
8	Gary Sherrer	Kansas State-Emporia	1014
9	Paul Nine	Wayne State	1011
10	Joe Cook	Alabama	1009

1962

1	Harold Lawson	Kansas State Teachers	1031
1	Lee Huebner	Northwestern	1031
3	Gary Sherrer	Kansas State Teachers	1028
4	John Swaney	North Texas State	1025
5	Dan Kalb	Holy Cross	1013
6	David Copus	Northwestern	1004
7	Kevin Keogh	Holy Cross	997
8	John Hemplemann	Georgetown	989
9	Dale Williams	Ohio State	984
10	Richard Fulkerson	Southern Illinois	977

1963

1	Daniel Kolb	Holy Cross	1055
2	Robert Roberts	Alabama	1047
3	Kevin Keogh	Holy Cross	1045
4	J. Swaney	North Texas State	1024
5	Arden Doss	Harvard	1021
6	Jim McGrew	Harvard	1011
7	Harry Cawood	Wheaton	1004
8	Frank Wohl	Dartmouth	999
9	James Unger	Boston College	997
10	John Hempleman	Georgetown	992

1964

1	Robert Roberts	Alabama	1072
2	John Hempelmann	Georgetown	1042
3	Robert Shrum	Georgetown	1032
4	Raoul Kennedy	Pacific	1019
5	James Unger	Boston College	1017
6	Charles Marson	Southern California	1005
7	Douglas Pipes	Pacific	1000
8	David Krause	Minnesota	998
9	Thomas Younggren	Augustana	995
10	Michael Cronin	Vermont	993

1965

1	Robert Shrum	Georgetown	1054
2	Douglas Pipes	Pacific	1046
3	William Snyder	Northwestern	1033
4	Norman Snow	Vermont	1030
5	Kent Keller	Southwest Missouri	1025
6	Terry O'Reilly	Loyola	1020
7	Deborah Lewis	Brandeis	1018
8	Ronald Marich	Illinois-Chicago	1010
9	Carmen Wessner	Vermont	1008
10	Jeff Sobel	San Fernando	1007

1966

1	William Snyder	Northwestern	1045
2	John Holcomb	Augustana	1023
3	John Koeltl	Georgetown	1021
3	David Kenner	Southern California	1021
5	Ron Sabo	Miami	1008
6	Mike Hadley	Texas Christian	1006
6	Norman Snow	Vermont	1006
8	Phil Gerson	Miami	992
9	Fourier Gale	Alabama	991
10	Charles Willard	Kansas State	990
10	Neil Danberg	Dartmouth	990
10	Tom Brewer	Dartmouth	990
10	Michael Naylor	Georgetown	990

1967

1	Rick Flam	Southern California	650
2	Thomas Brewer	Dartmouth	638
3	David Zarefsky	Northwestern	635
4	Michael Denger	Northwestern	633
4	John Koeltl	Georgetown	633
6	Robert Shields	Wichita State	626
7	John Isaacson	Dartmouth	620
8	William Bennett	Denver	618
8	James Robinson	Northeastern State	618
10	Donald Keifer	Butler	611

1968

1	David Zarefsky	Northwestern	666
2	Richard Brautigam	Michigan State	639
3	Joel Perwin	Harvard	635
4	Robert Shields	Wichita State	631
5	David Seikel	Houston	626
6	Bryant Welch	Harvard	623
7	Donald Ritzenhein	Wayne State	619
8	Donald Kiefer	Butler	615
9	Betty Malen	Concordia	615
10	Joel Lewin	Rutgers	614

1969

1	David Seikel	Houston	604
2	Joel Perwin	Harvard	600
3	Bill Southworth	San Francisco Valley	593
4	Richard Lewis	Harvard	579
5	Mark Killenbeck	Boston College	576
6	Roy Schultz	UCLA	576
7	Roger Conner	Oberlin	575
8	Mark Arnold	Oberlin	574
9	Mike Miller	Houston	573
10	Charles Humphreys	Michigan State	569

1970

1	Mike Miller	Houston	594
2	Jim Caforio	Loyola-Los Angeles	592
2	David Goss	Canisius	592
4	Alec Wisner	UCLA	589
5	Harry Howell	UCLA	585
6	David Jeans	Kansas	582
7	Robert McCulloh	Kansas	582
8	Roy Shults	UCLA	577
9	David Wagner	Canisius	574
10	Mark Arnold	Oberlin	573

1971

1	Joe Loveland	North Carolina	605
2	Joseph Angland	MIT	599
3	Ron Palmieri	Southern California	592
4	Terry McKnight	Canisius	589
5	Tom Martinson	Georgia	586
6	Geoff Goodman	Southern California	584
7	Joe McGuire	North Carolina	580
8	Barrett McInerney	UCLA	579
9	Mike Fernandez	UC-Santa Barbara	578
10	Joh Dolan	Calif. State-Fullerton	576

1972

1	Terry McKnight	Canisius	612
2	Ron Palmieri	Southern California	599
3	Mike Fernandez	Santa Barbara	599
4	Joe Loveland	North Carolina	599
5	Barry McInerney	UCLA	594
6	Joe McGuire	North Carolina	593
7	Don Hornstein	UCLA	592
8	Marry Alice McKeen	George Washington	583
9	Geoff Goodman	Southern California	582
10	King Schofield	Southern California	582

1973

1	Elliott Minceberg	Northwestern	601
2	Frank Kimball	UCLA	594
3	William Russell	Kansas	593
4	Stewart Jay	Georgetown	592
5	Brad Ziff	Georgetown	591
6	Ron Marmer	Northwestern	588
7	Jeff Ruch	Georgetown	584
8	Tom Devine	Georgetown	583
9	William Hensley	Kansas	581
10	Linda Listrom	Houston	580

1974

1	Mike Higelin	Southern California	604
2	Marvin Isgar	Houston	600
3	Linda Listrom	Houston	599
4	Richard Bethea	Georgia	596
5	Erwin Chemerinsky	Northwestern	594
6	Joel Goldman	Kansas	593
7	Ben Jones	Kentucky	592
8	Charles Garvin	Harvard	591
9	Frank Kimball	UCLA	590
10	Greg Rosenbaum	Harvard	588

1975

1	Tom Rollins	Georgetown	608
2	Bob Feldhake	Augustana	606
3	Richard Bethea	Georgia	600
4	Pat Webb	Redlands	598
5	Erwin Chemerinsky	Northwestern	598
6	Greg Ballard	Redlands	596
7	Larry Solum	Southern California	595
8	Gill Skillman	Kentucky	595
9	Rich Godfrey	Augustana	594
10	Alan Loewinsohn	Northwestern	593

1976

1	Robert Feldhake	Augustana	620
2	Thomas Rollins	Georgetown	616
3	Gilbert Skillman	Kentucky	615
4	Alan Loewinsohn	Northwestern	608
5	Jeffrey Pash	Harvard	605
6	Larry Solum	Southern California	598
7	Rick Godfrey	Augustana	597
8	Robin Rowland	Kansas	597
9	Gerry Oberst	Kentucky	592
10	Philip Zelikow	Redlands	591

1977

1	Gilbert Skillman	Kentucky	614
2	John Walker	Georgetown	611
3	Stuart Singer	Northwestern	607
4	Jeffrey Pash	Harvard	606
5	Steve Combs	Southern California	599
6	Gerry Oberst	Kentucky	596
7	Mark Fabiani	Redlands	595
8	Robin Rowland	Kansas	593
9	David Love	Northwestern	591
10	Joe Demer	Arizona	588
10	David Ottoson	Georgetown	588

1978

1	Thomas Rollins	Georgetown	615
2	Stuart Singer	Northwestern	607
3	John Graham	Wake Forest	604
4	Kit Pierson	Macalester	602
5	Mark Fabiani	Redlands	601
6	Steven Combs	Southern California	598
7	Fred Fohrell	Alabama	596
7	John Mandt	Alabama	596
9	Mike Nash	Utah	590
10	Philip Durst	Houston	589
10	David Ottoson	Georgetown	589

1979

1	Mark Fabiani	Redlands	612
2	Michael King	Harvard	606
3	Richard Werder	Canisius	604
4	Mark Cotham	Northwestern	598
5	William Foutz	Harvard	597
6	Steve Griffin	Kansas	596
7	Jim Curtis	Eastern Illinois	594
8	Hollis Whitson	Redlands	593
9	Chris Wonnell	Northwestern	593
10	Ronald Hill	Mercer	593

1980

1	Stephen Meager	Dartmouth	616
2	Don Dripps	Northwestern	614
3	Barry Ragsdale	Central Florida	613
4	Paul Weathington	West Georgia	610
5	Jeff Jones	Kentucky	606
6	William Foutz	Harvard	605
7	John Bredehoff	Harvard	601
8	Scott Harris	Wayne State	600
9	Brad Meryhew	Utah	598
10	John Thompson	Georgetown	598

1981

1	Jeff Jones	Kentucky	623
2	Scott Harris	Wayne State	615
2	Paul Weathington	West Georgia	615
4	Steve Mancuso	Kentucky	610
4	Cy Smith	Dartmouth	610
6	Eric Walker	Samford	608
7	John Barrett	Georgetown	607
8	Kelli Sager	West Georgia	607
9	Frank Tutzauer	Southwestern	605
10	Chuck Ballingall	Redlands	602

1982

1	Steve Mancuso	Kentucky	625
2	John Barrett	Georgetown	621
3	William Fouche	Baylor	616
4	Gerry Paul	Arizona	614
5	Mike Alberty	Pittsburgh	612
6	David Sutherland	Louisville	609
6	Bill Isaacson	Redlands	609
8	Robin Jacobsohn	Dartmouth	603
9	Mark Weinhardt	Dartmouth	602
10	Mark Gidley	Kansas	602

1983

1	John Barrett	Georgetown	625
2	Lenny Gail	Dartmouth	624
3	Erik Walker	Samford	624
4	Doug Cotton	Loyola-Marymount	618
5	Mark Gidley	Kansas	615
5	Robert Mackey	Baylor	615
7	Robin Jacobsohn	Dartmouth	613
8	David Weisberger	Northwestern	613
9	Melonie Gardner	Samford	613
10	Rodger Payne	Kansas	609

1984

1	Lenny Gail	Dartmouth	630
2	Bill Brewster	Emory	618
3	Doug Sigel	Northwestern	615
4	David Bloom	Claremont-McKenna	614
5	Cindy Leiferman	Louisville	611
6	Jonathan Weiner	Harvard	611
7	Jonathan Massey	Harvard	611
8	Mark Koulogeorge	Dartmouth	611
9	John Doran	Loyola-Marymount	607
10	Tim Sanders	Loyola-Marymount	606

1985

1	Danny Povinelli	Massachusetts	623
2	Doug Sigel	Northwestern	623
3	Lyn Robbins	Baylor	620
4	Michael Mankins	Kentucky	617
5	John Doran	Loyola	614
6	David Bloom	Claremont	614
7	Jonathan Massey	Harvard	614
8	Ouita Papka	Kentucky	611
9	Glenn Graham	Bates	611
10	Karla Leeper	Iowa	610

1986

1	Lyn Robbins	Baylor	624
2	Scott Segal	Emory	624
3	Danny Povinelli	Massachusetts	623
4	Peter Hammer	Gonzaga	617
5	Jeremy Ofseyer	North Carolina	616
6	Mark Dyer	Baylor	614
7	Erik Jaffe	Dartmouth	613
8	Ouita Papka	Kentucky	612
9	Keith Herron	Samford	610
10	Bill Russell	Emory	609

1987

1	Lyn Robbins	Baylor	635
2	John Culver	Kansas	622
3	Charlie Synn	Harvard	620
4	Cathie Palczewski	Northwestern	619
5	Jeff Leon	Redlands	618
6	John Fritch	Nebraska	617
7	Spencer Zuzolo	Houston Baptist	614
8	Shaun Martin	Dartmouth	613
9	Craig Budner	Dartmouth	613
10	Ben Attias	Northwestern	613
10	Mark Friedman	Massachusetts	613

1988

1	Gloria Cabada	Wake Forest	624
2	Barry Pickens	Kansas	618
3	Mark Friedman	Massachusetts	617
4	Gordon Mitchell	Northwestern	616
5	Michael Green	Michigan	616
6	Andrew Schrank	Michigan	615
7	Ben Attias	Northwestern	615
7	Chris Decker	Harvard	615
9	Madison Laird	Loyola-Marymount	614
10	Shaun Martin	Dartmouth	613
10	Martin Loeber	Baylor	613

1989

1	Gordon Mitchell	Northwestern	627
2	Danny Plants	Baylor	622
3	Martin Loeber	Baylor	622
4	Frank Lowrey	Emory	621
5	Joe Thompson	Michigan	619
6	Barry Pickens	Kansas	618
7	Andrew Schrank	Michigan	618
8	David Herrick	Redlands	618
9	Jim Summers	Weber State	617
10	Ted Bixby	Weber State	615

1990

1	Marc Rubenstein	Redlands	623
2	David Hugin	Texas	620
3	Alan Coverstone	Wake Forest	619
4	Aaron Hawbaker	Northern Iowa	618
5	T.A. McKinney	Kentucky	618
6	Judd Kimball	Wake Forest	616
6	David Coale	Harvard	616
6	Ken Schuler	Northern Iowa	616
6	Darren Summerville	Emory	616
10	Madison Laird	Loyola-Marymount	615

1991

1	T.A. McKinney	Kentucky	629
2	Marc Rubenstein	Redlands	628
3	Rodger Cole	Redlands	622
4	Colin Kahl	Michigan	618
5	Kenneth Agran	Dartmouth	616
5	Omar Guevara	Iowa	616
7	Darren Summerville	Emory	616
7	Charles Smith	Iowa	616
9	Jeffrey Richardson	Emory	615
9	Michel Hester	West Georgia	615
9	Calvin Rockefeller	Kentucky	615
9	Nathan Coco	Iowa	615

1992

1	Charles Smith	Iowa	631
2	Ryan Goodman	Texas	628
3	Nathan Coco	Iowa	626
4	Paul Derby	Redlands	625
5	Kenny Agran	Dartmouth	622.5
6	Matt Shors	Michigan	621.5
7	Michael Hester	West Georgia	620.5
8	Omar Guevara III	Iowa	620.5
9	Kevin Kuswa	Georgetown	620
10	Mike Ridge	Wake Forest	619.5

1993

1	Matthew Shors	Michigan	629
2	Ara Lovitt	Dartmouth	628
3	Ahilan Arulanantham	Georgetown	625
4	Paul Skiermont	Kentucky	624.5
5	Ryan Goodman	Texas	624.5
6	Mark Grant	Wake Forest	624
6	Steven Sklaver	Dartmouth	624
8	Brian McBride	Texas	623.5
9	Michael Hester	West Georgia	621.5
10	Will Griffin	Dartmouth	621

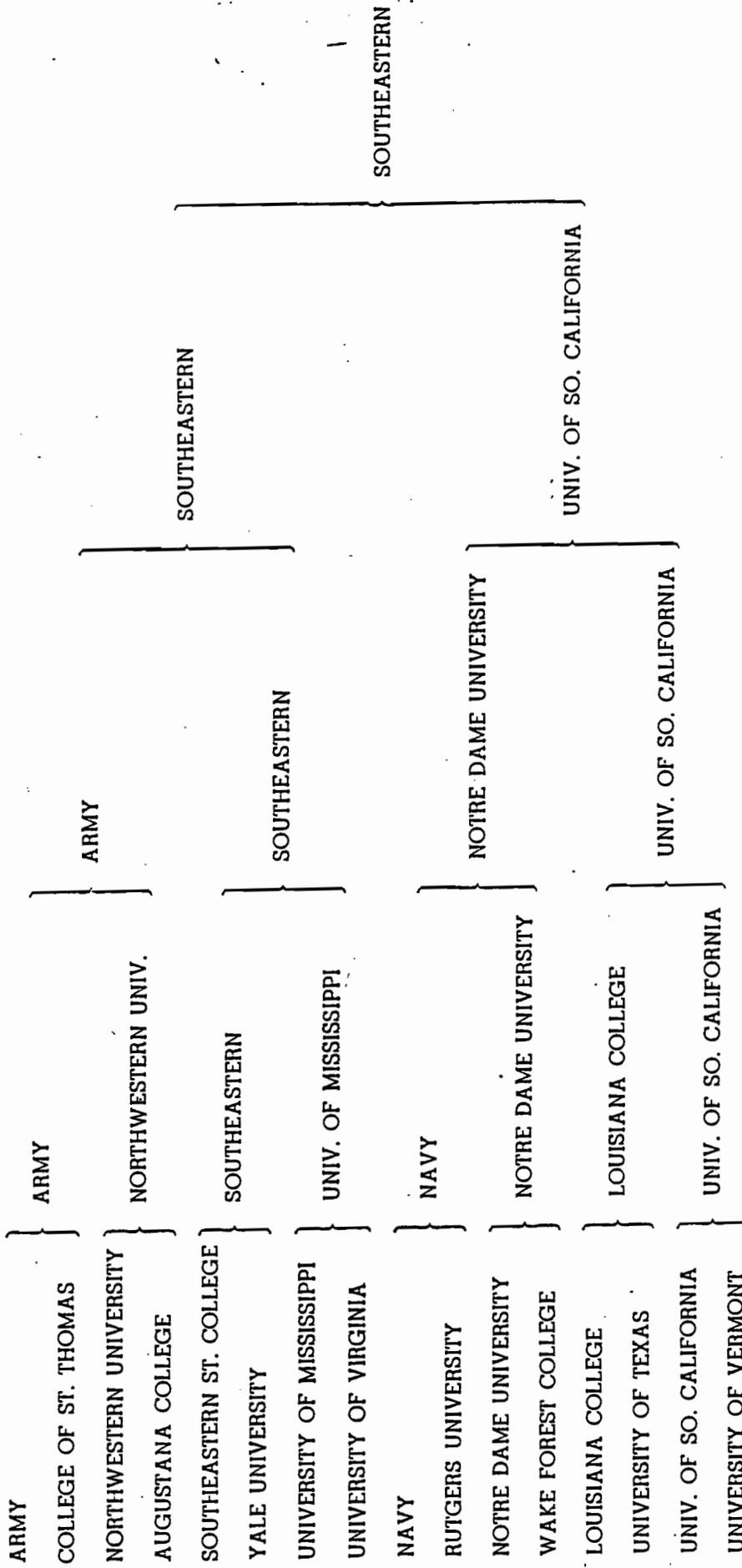
1994

1	Paul Skiermont	Kentucky	628.5
2	Fred Karem	Harvard	628
3	Monte Johnson	Iowa	627.5
4	John Zive	Kansas	622.5
5	Jason Patil	Kentucky	622.5
6	Sean McCaffity	Northwestern	622.5
7	Stephen Andrews	Harvard	622.5
8	Rebecca Tushnet	Harvard	622.5
9	Toby Arquette	Wayne State	621
10	Jody Terry	Northwestern	621

1995

1	Paul Skiermont	Kentucky	629
2	Sean McCaffity	Northwestern	627
3	Charlie Henn	Emory	626.5
4	Tiffany Earl	Iowa	626.5
5	Rebecca Tushnet	Harvard	626.5
6	Jody Terry	Northwestern	624
7	John Hughes	Wake Forest	624
8	Stephen Andrews	Harvard	623.5
9	Jonathan Reymann	Dartmouth	622
10	Adrienne Brovero	Wake Forest	621.5

WEST POINT NATIONAL INTERCOLLEGIATE DEBATE TOURNAMENT



1948 ELIMINATION ROUND RESULTS

Augustana

Augustana

St. Olaf

Florida

Florida

Florida

Nevada

Florida

Colorado

Colorado

Williamette

Kansas

LA

Kansas

Kansas

NORTH TEXAS

Wake Forest

T. C. U.

T. C. U.

Purdue

Purdue

Purdue

Bates

North Texas

Vermont

Vermont

Holy Cross

North Texas

North Texas

North Texas

De Pauw

1949 ELIMINATION ROUND RESULTS

2 Ottawa (A)

Ottawa (A)
4-1

5 Pennsylvania (N)

Alabama
2-3

1 Alabama (A)

8 Alabama (N)
3-2

George Washington (N)

7 Baylor (A)

ALABAMA
3-6

Baylor (N)
4-1

3 Notre Dame (N)

Baylor
2-3

6 Kansas (A)

Vermont (A)
1-4

4 Vermont (N)

1950 ELIMINATION ROUND RESULTS

<u>Kansas</u>		
	<u>Vermont</u>	
<u>Vermont</u>		<u>Vermont</u>
<u>Northwestern</u>		
	<u>Montana</u>	
<u>Montana</u>		<u>Vermont</u>
<u>Notre Dame</u>		
	<u>Southeastern</u>	
<u>Southeastern</u>		<u>Florida</u>
<u>Baylor</u>		
	<u>Florida</u>	
<u>Florida</u>		<u>AUGUSTANA</u>
<u>Eau Claire</u>		
	<u>Augustana</u>	
<u>Augustana</u>		<u>Augustana</u>
<u>Southern Methodist University</u>		
	<u>Univ. of Pennsylvania</u>	
<u>Univ. of Pennsylvania</u>		<u>Augustana</u>
<u>Army</u>		
	<u>Army</u>	
<u>Arkansas</u>		<u>Army</u>
<u>Redlands</u>		
	<u>Bowling Green</u>	
<u>Bowling Green</u>		

1951 ELIMINATION ROUND RESULTS

Redlands (A)

Redlands
2-1

St. Petersburg (N)

Redlands

T. C. U. (N)

T. C. U.
2-1

Houston (A)

Redlands
5-2

De Pauw (A)

De Pauw

Florida (N)

De Pauw

Pennsylvania (A)

Nebraska Wesleyan

Nebraska Wesleyan (N)

REDLANDS

Bowling Green (N)

Pepperdine

Pepperdine (A)

Kansas State Teachers
3-2

Kansas State Teachers (A)

Kansas State Teachers

Princeton (N)

Kansas State
4-3

Kansas University (N)

Kansas University

George Washington (A)

Baylor
3-2

Baylor (N)

New Mexico (A)
2-1

Baylor
2-1

1952 ELIMINATION ROUND RESULTS

TEAMS FROM EACH DISTRICT

- I. Pepperdine, San Diego State, Utah, SUC, Redlands
- II. Pacific Lutheran, Idaho, Willamette
- III. Baylor, New Mexico, Central State, Southern Methodist U.
- IV. St. Olaf, SW Missouri State, Nebraska, Wesleyan, Iowa State
- V. Illinois U. (Chicago), Ohio State U., Ill. St. Normal, Hiram
- VI. Miami U., Florida, Mississippi, Wake Forest
- VIII. Holy Cross, Wesleyan U., Smith, King's Point, West Point

TEAMS AND RANK

- 1. University of Utah
- 2. University of New Mexico
- 3. St. Olaf College
- 4. Redlands University
- 5. U. S. Military Academy
- 6. Nebraska Wesleyan University
- 7. San Diego State
- 8. Ohio State University
- 9. Georgetown University
- 10. S. W. Missouri State College
- 11. Southern Methodist University
- 12. Central State University
- 13. Idaho University
- 14. Pennsylvania State College
- 15. Pepperdine College
- 16. Baylor University

EIGHT SURVIVORS

- | | |
|------------------------|----------------------------|
| (9) Georgetown | (14) Pennsylvania |
| (4) Redlands | (16) Baylor University |
| (2) New Mexico | (11) Southern Methodist |
| (10) S. W. Mississippi | (5) U. S. Military Academy |

FOUR SURVIVORS

- | | |
|----------------|----------------------------|
| (4) Redlands | (16) Baylor University |
| (2) New Mexico | (5) U. S. Military Academy |

TWO SURVIVORS

- | | |
|--------------|------------------------|
| (4) Redlands | (16) Baylor University |
|--------------|------------------------|

WINNER

- (4) UNIVERSITY OF REDLANDS**

SEVENTH ANNUAL NATIONAL DEBATE TOURNAMENT

ELIMINATION ROUNDS


SATURDAY, APRIL 25, 1953

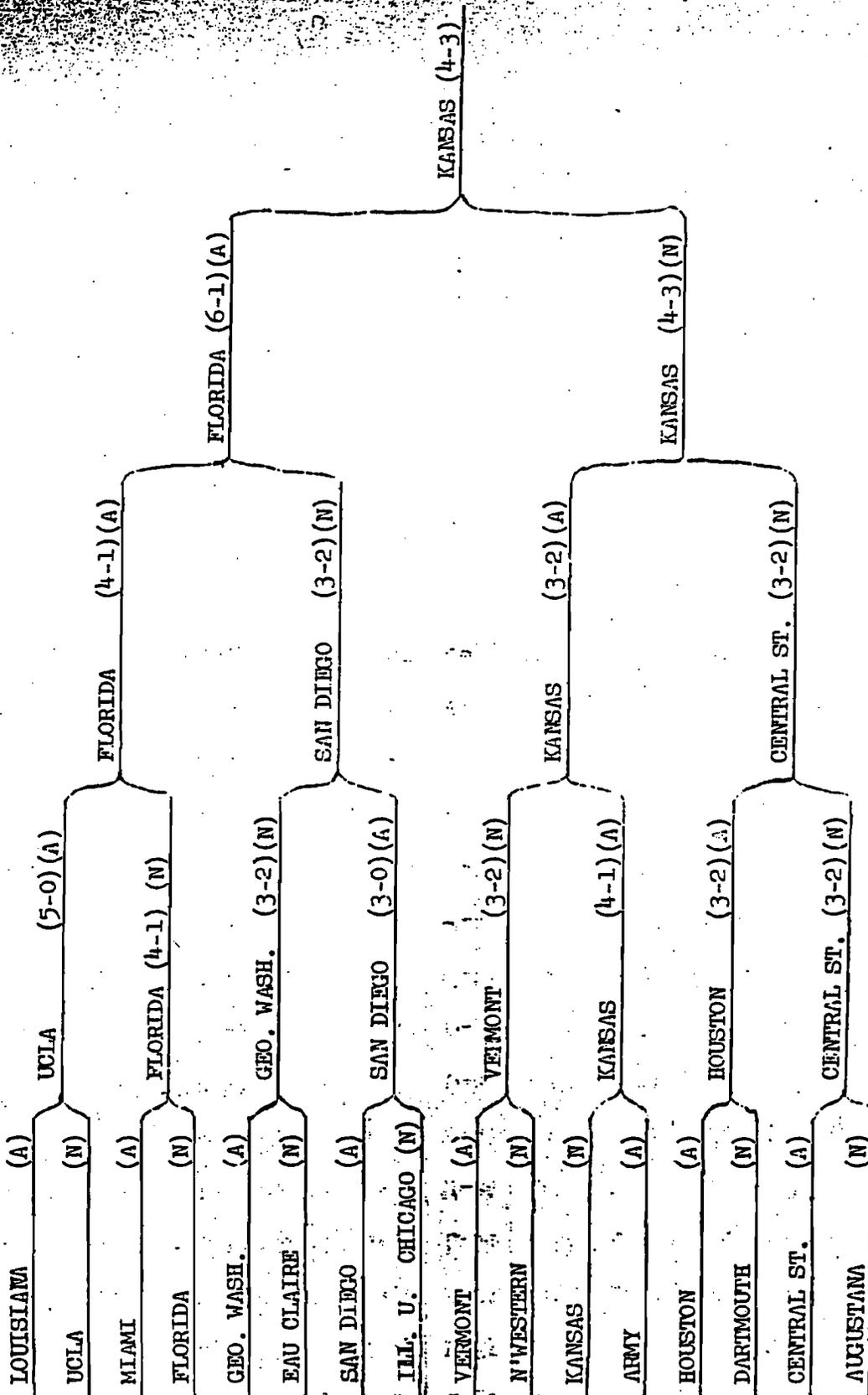
ROUND I
0830

ROUND II
1015

ROUND III
1400

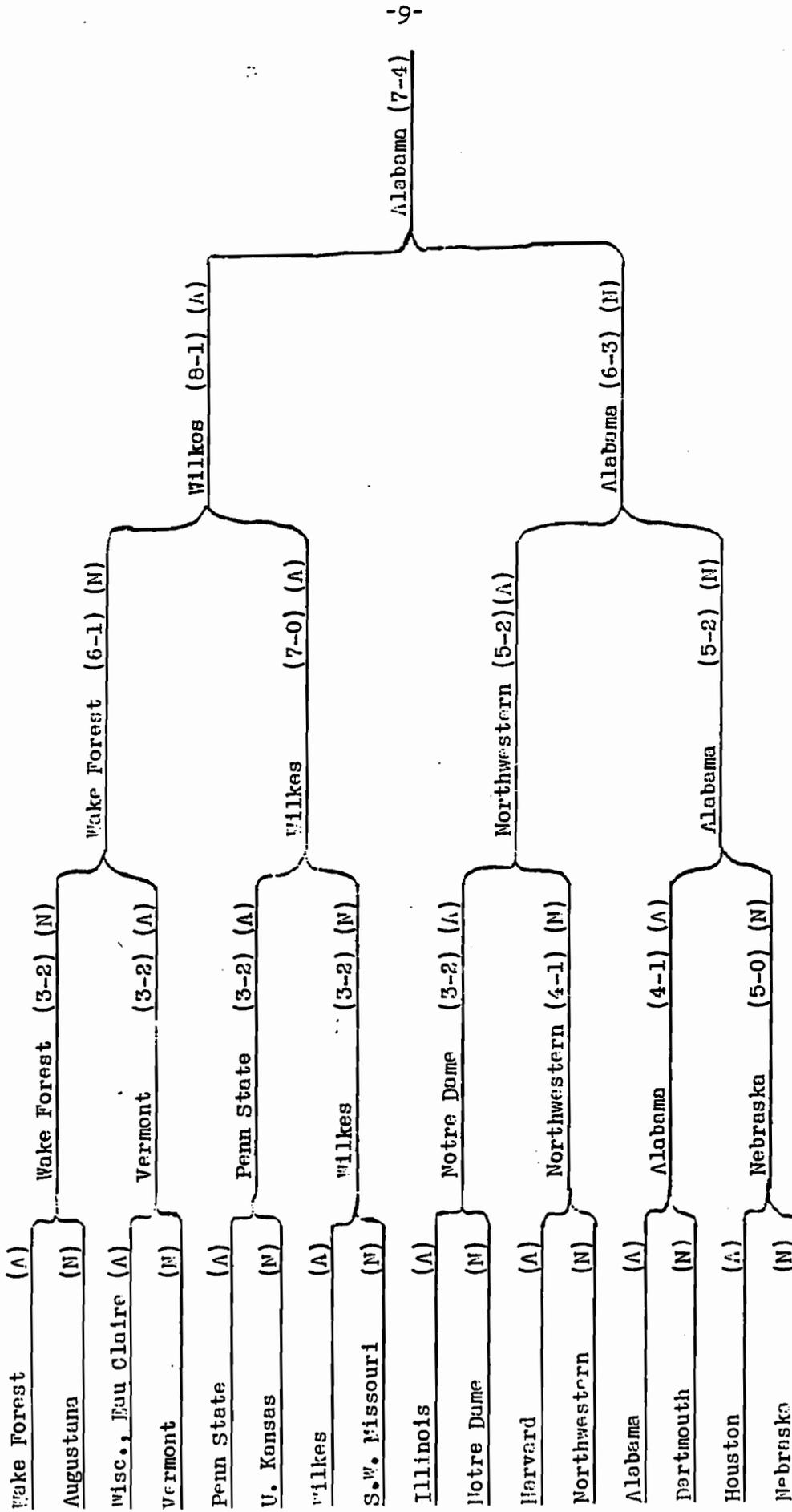
ROUND IV
1915





1 9 5 5

FINALS



1956 ELIMINATION ROUND RESULTS

1 Princeton University

16 Abilene Christian

St. Josephs College

8 St. Josephs College

St. Josephs College

9 University Illinois, Chicago

St. Josephs College

4 Central State Oklahoma

Central State

13 University of Florida

Augustana

12 Wisconsin State Eau Claire

Augustana

5 Augustana

USMA

3 US Military Academy

USMA

14 University of Alabama

USMA

6 University of San Francisco

11 College of Puget Sound (WA)

USMA

7 Greenville College (Ohio)

Greenville College

10 Harvard University

Greenville College

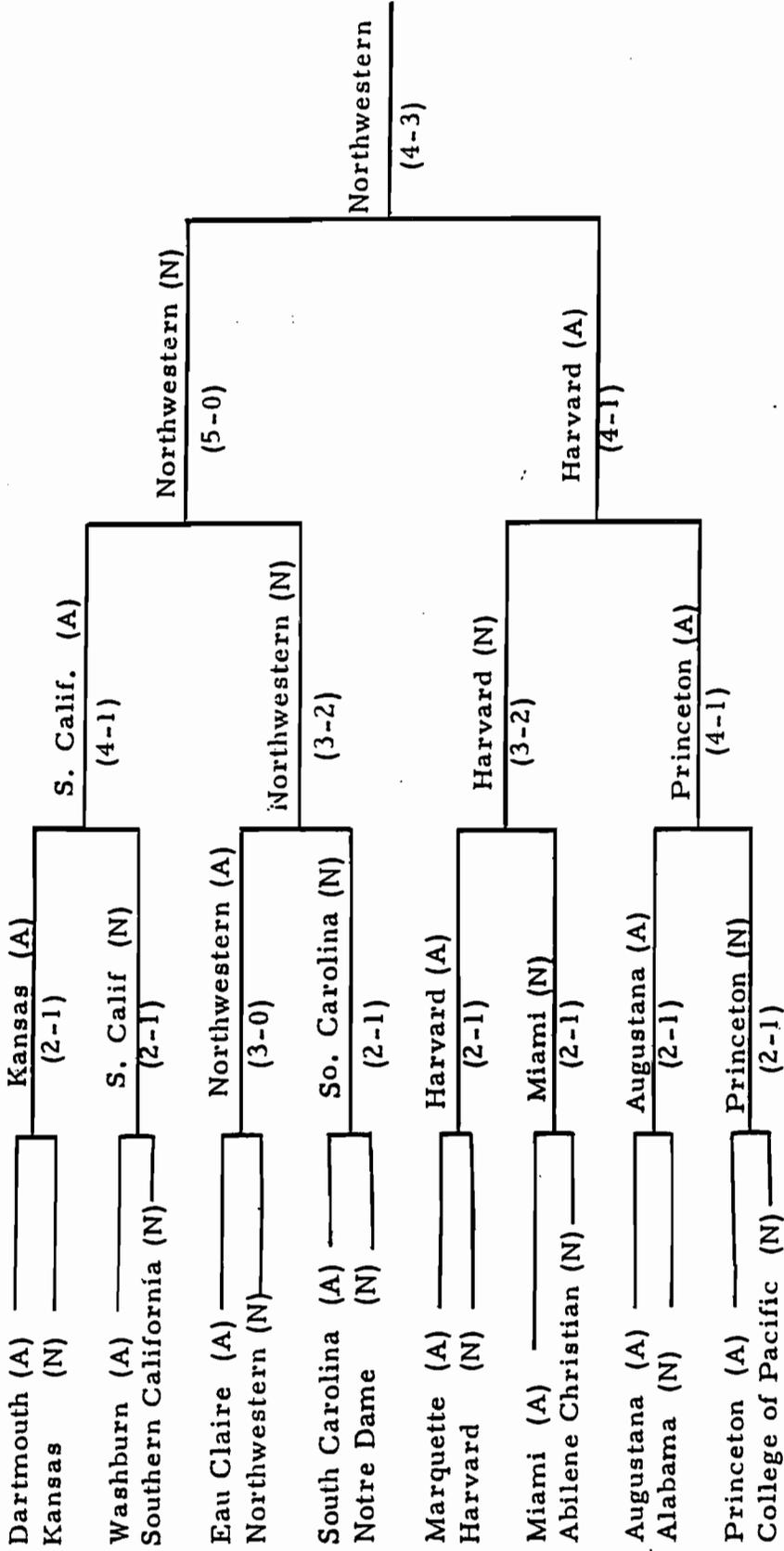
15 Southwestern College (KS)

2 Macalester College (Minnesota)

1957 ELIMINATION ROUND RESULTS

<u>Augustana</u>		
	<u>Augustana</u>	
<u>Miami</u>		
		<u>Augustana</u>
<u>Oklahoma</u>		
	<u>Oklahoma</u>	
<u>Vermont</u>		
		<u>Augustana (A)</u>
<u>Pittsburgh</u>		
	<u>Pittsburgh</u>	
<u>Abilene Christian</u>		
		<u>Pittsburgh</u>
<u>St. Peter's</u>		
<u>Princeton</u>		
		<u>AUGUSTANA</u>
<u>Dartmouth</u>		
<u>Wilkes</u>		
		<u>USMA</u>
<u>Houston</u>		
	<u>USMA</u>	
<u>USMA</u>		
		<u>USMA (N)</u>
<u>Fordham</u>		
	<u>Fordham</u>	
<u>Notre Dame</u>		
		<u>Fordham</u>
<u>Harvard</u>		
<u>St. Joseph's</u>		

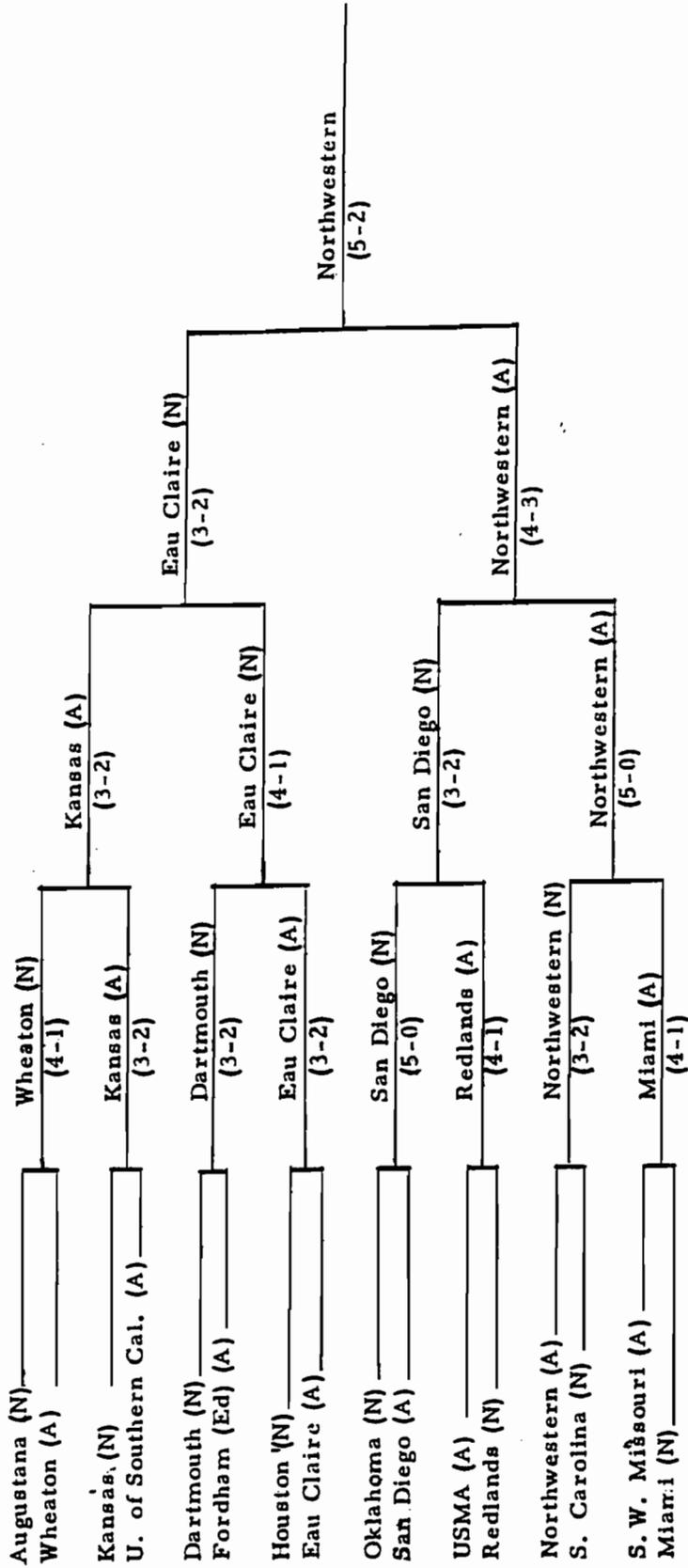
ELIMINATION ROUNDS



A tape recording of the final debate is available to all interested parties. Send a blank 1200 ft. tape to Mr. Deaton, Signal Corps Recording Laboratory, USMA, West Point, New York, and the debate will be transcribed and returned.

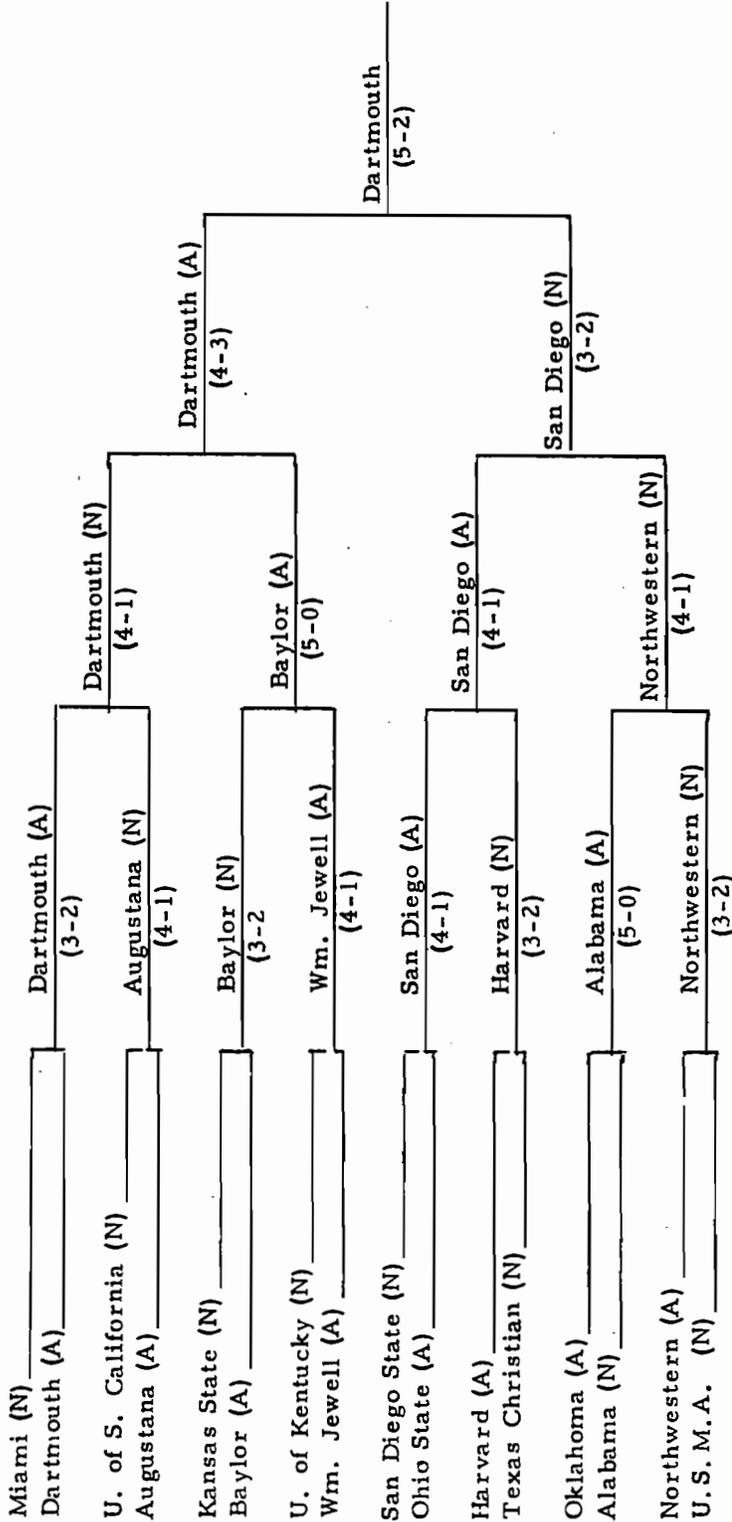
1 9 5 9

ELIMINATION ROUNDS



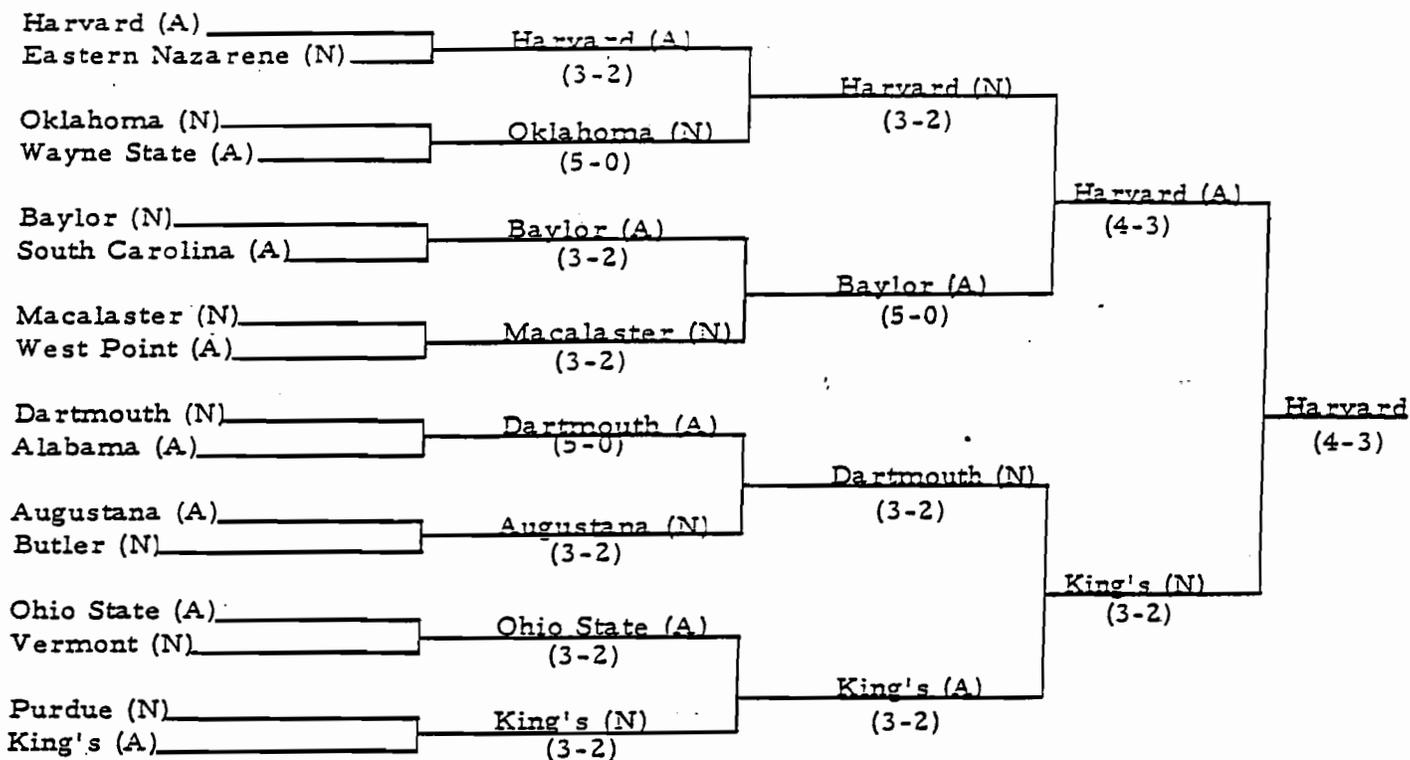
A tape recording of the final debate is available to all interested parties. Send a blank 1200 ft. tape to Mr. J. Deaton, Signal Corps Recording Studio, USMA, West Point, New York, and the debate will be transcribed and returned.

ELIMINATION ROUNDS



A tape recording of the final debate is available to all interested parties. Send a blank 1200 ft. tape to Mr. J. Deaton, Signal Corps Recording Studio, USMA, West Point, New York, and the debate will be transcribed and returned.

E. Record of Elimination Rounds



F. Transcript of Final Round, April 29, 1961

Affirmative

Harvard University

First Speaker: Laurence Tribe
 Second Speaker: Gene Clements

Coach

James Kincaid

Negative

King's College

First Speaker: Frank Harrison
 Second Speaker: Peter Smith

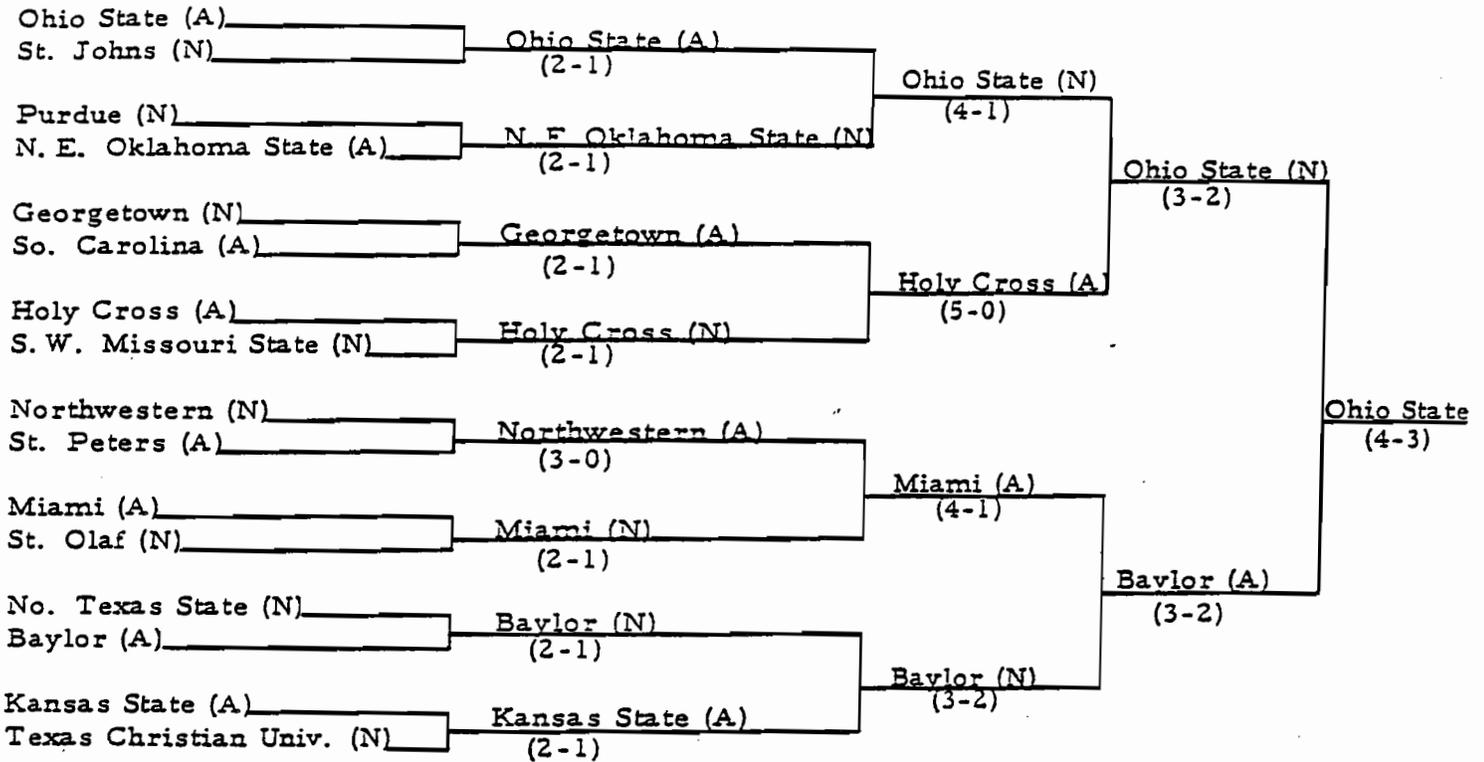
Coach

Robert Connelly

Winning Team

Harvard University

1 9 6 2
E. Record of Elimination Rounds



F. Transcript of Final Round, April 28, 1962

Affirmative

Baylor University

First Speaker: Calvin Kent
Second Speaker: Michael Henke

Coach

Glenn Capp

Negative

Ohio State University

First Speaker: Sarah Benson
Second Speaker: Dale Williams


Coach

Richard Rieke

Winning Team

Ohio State University

E. Record of Elimination Rounds



F. Transcript of Final Round, April 27, 1963

Affirmative

Dartmouth College

First Speaker: Steven Kessler
 Second Speaker: Frank H. Wohl

Coach

Herbert James

Negative

University of Minnesota

First Speaker: Andre Zdazil
 Second Speaker: David Krause

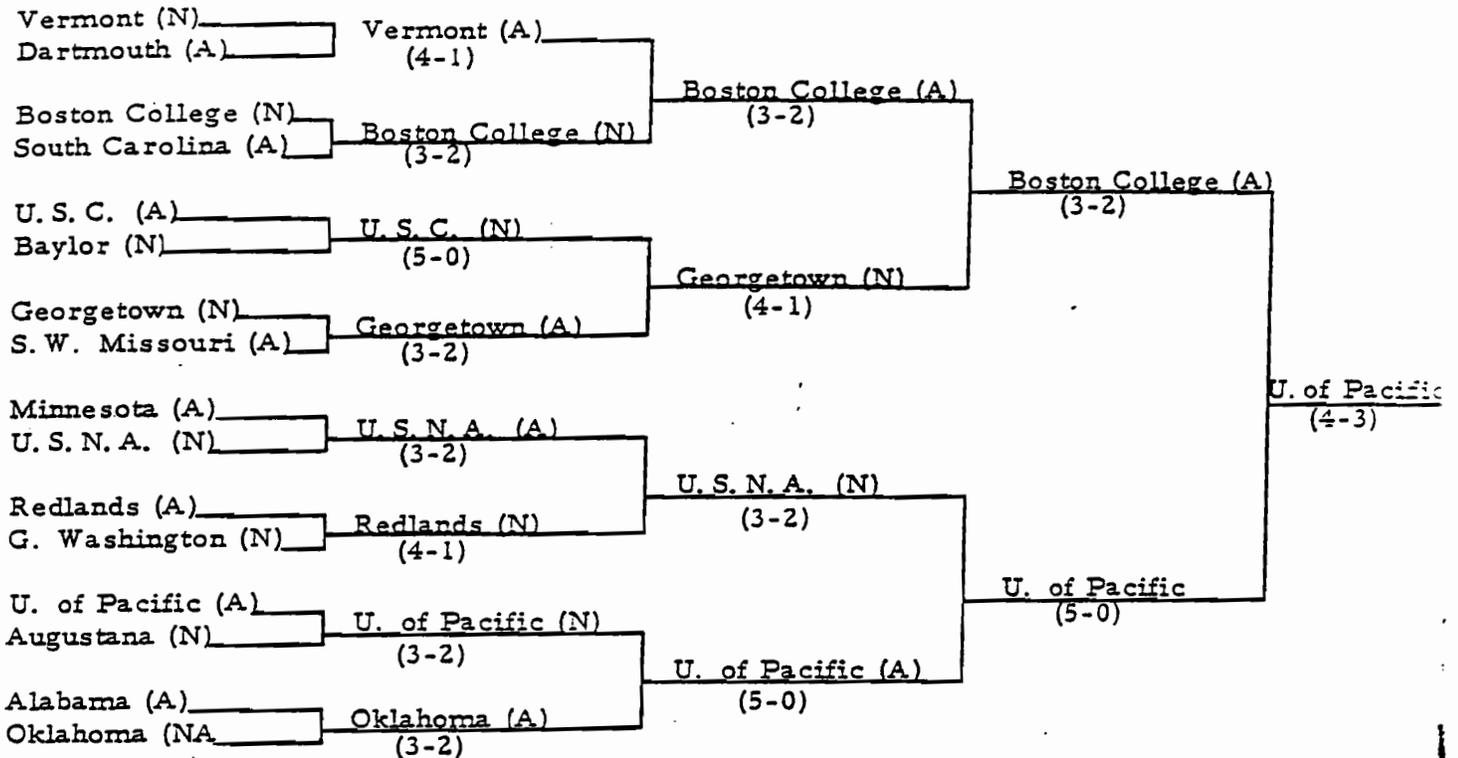
Coach

Robert Scott

Winning Team

Dartmouth College

E. Record of Elimination Rounds



F. Transcript of Final Round, April 25, 1964

Affirmative

Boston College

First Speaker: Joseph McLaughlin
 Second Speaker: James Unger

Coach

John H. Lawton

Negative

University of the Pacific

First Speaker: Raoul Kennedy
 Second Speaker: Douglas Pipes


Coach

Paul Winters

Winning Team

University of the Pacific

E. Record of Elimination Rounds



F. Transcript of Final Round, April 24, 1965

Affirmative

Carson-Newman College

First Speaker: Barnett Pearce
 Second Speaker: John Wittig

Coach

Forrest Conklin

Negative

Northeastern State College

First Speaker: Glenn Strickland
 Second Speaker: David Johnson

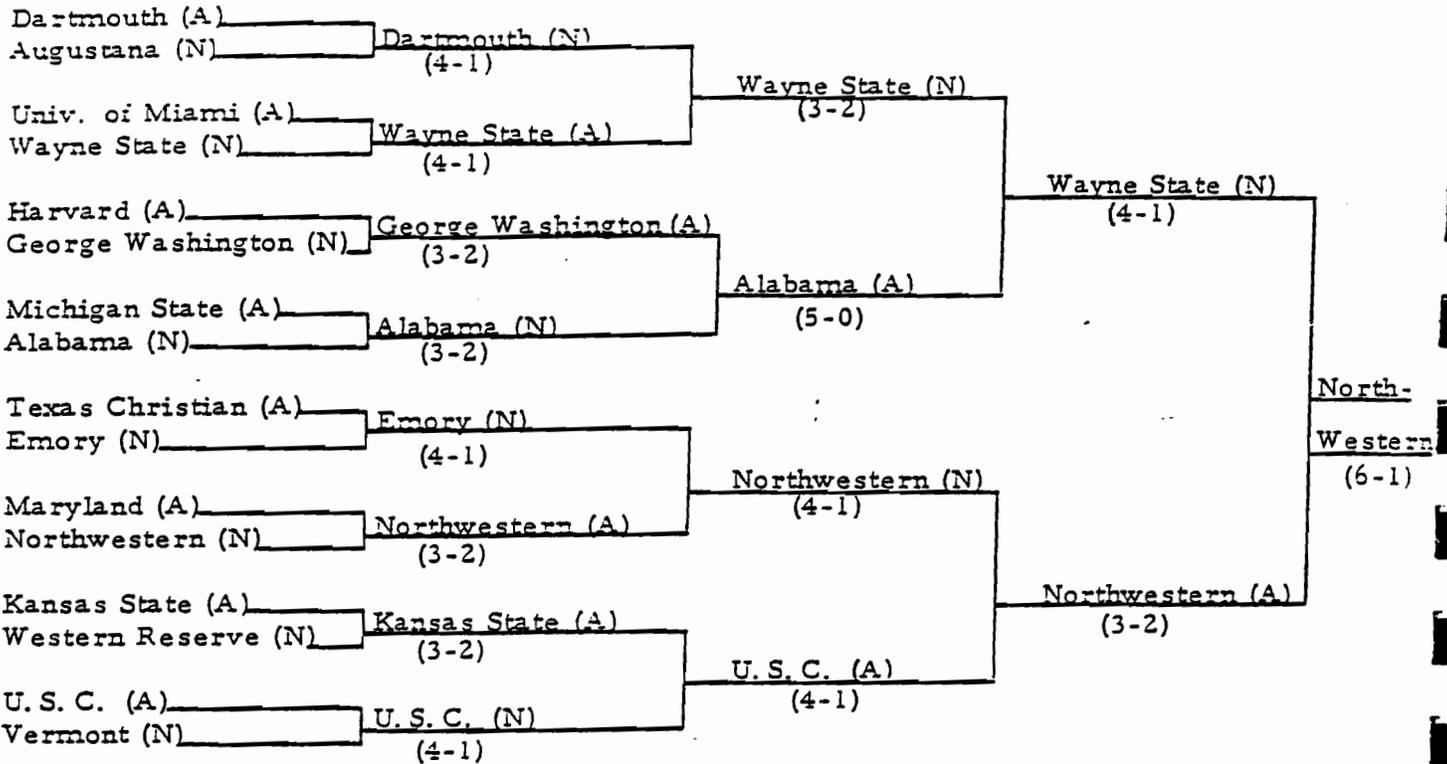
Coach

Valgene Littlefield

Winning Team

Carson-Newman College

E. Record of Elimination Rounds



F. Transcript of Final Round, April 23, 1966

Affirmative

Northwestern University

First Speaker: Michael Denger
 Second Speaker: William Snyder

Coach

Thomas McClain

Negative

Wayne State University

First Speaker: Kathleen McDonald
 Second Speaker: Douglas Frost

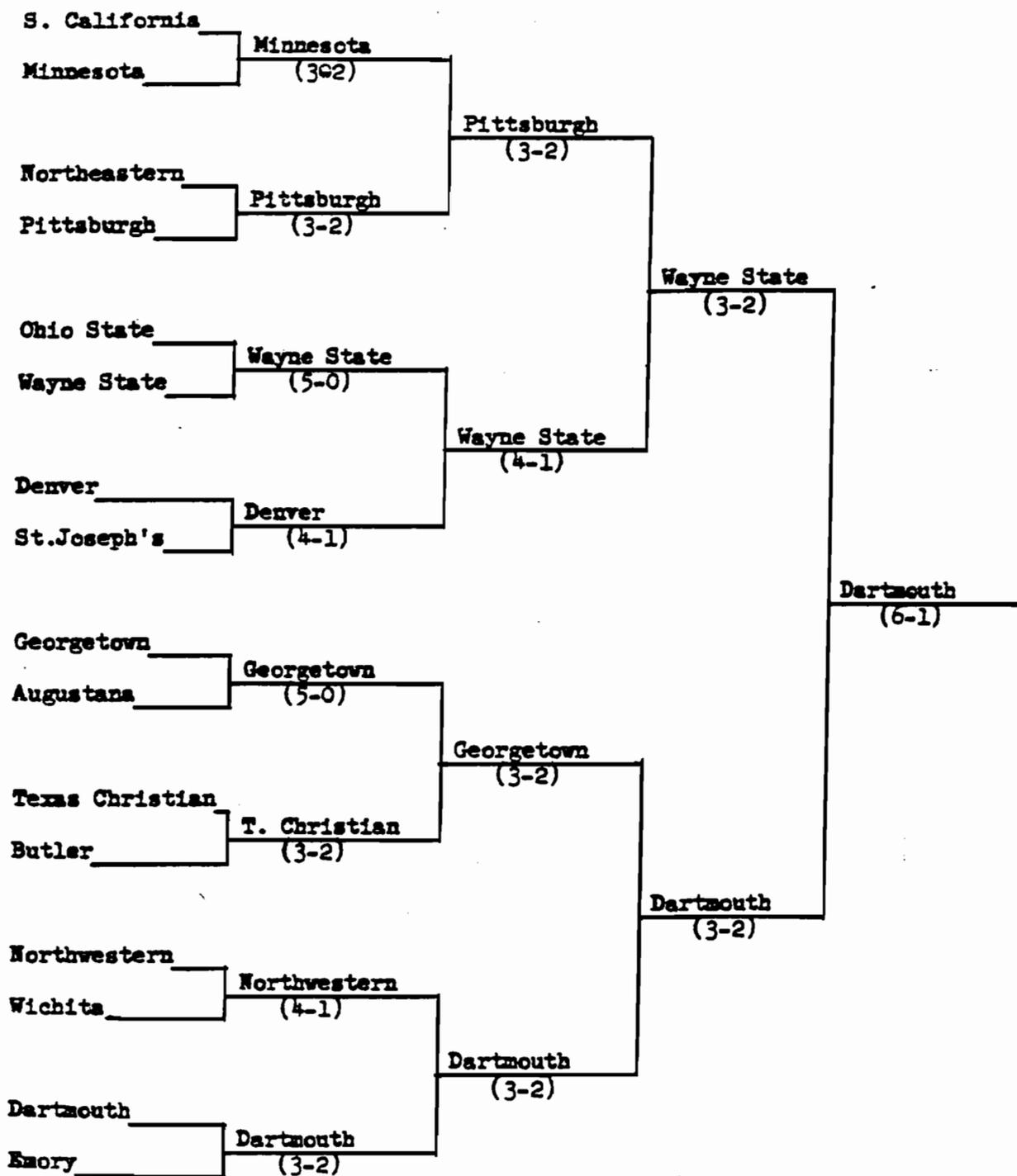
Coach

George Ziegemeuller

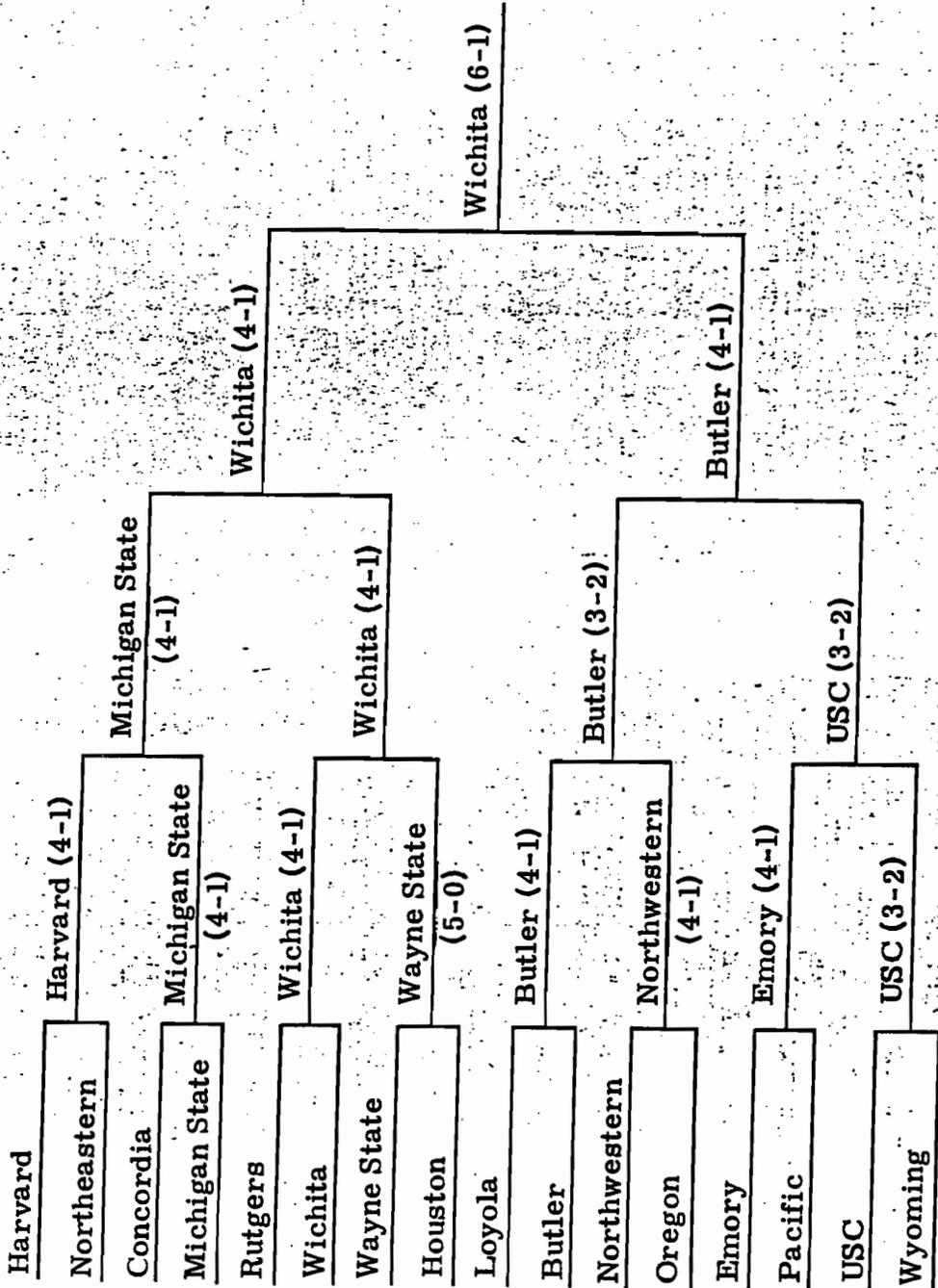
Winning Team

Northwestern University

ELIMINATION ROUNDS OF 1967 NDT

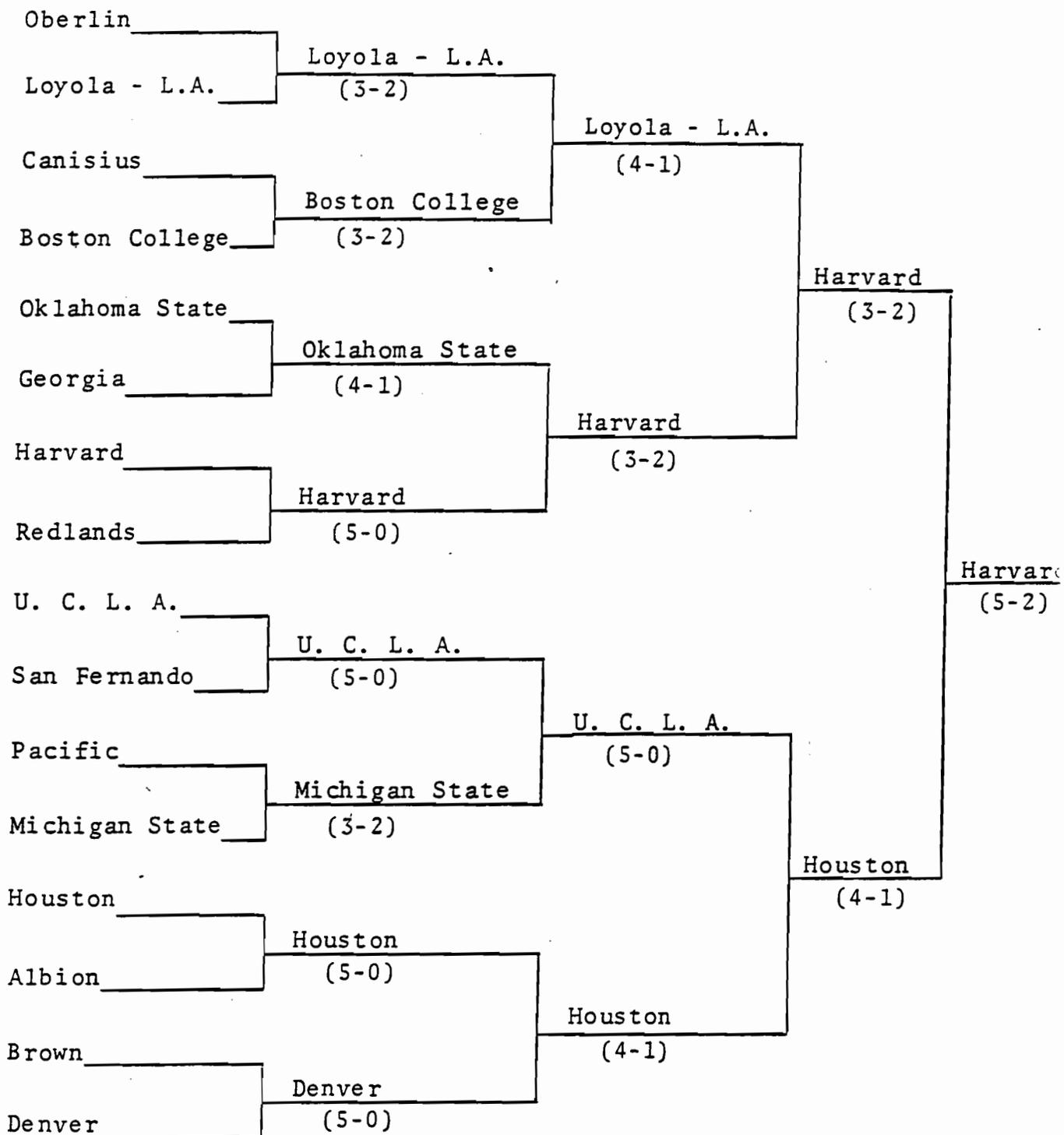


Elimination Rounds of 1968 NDT.

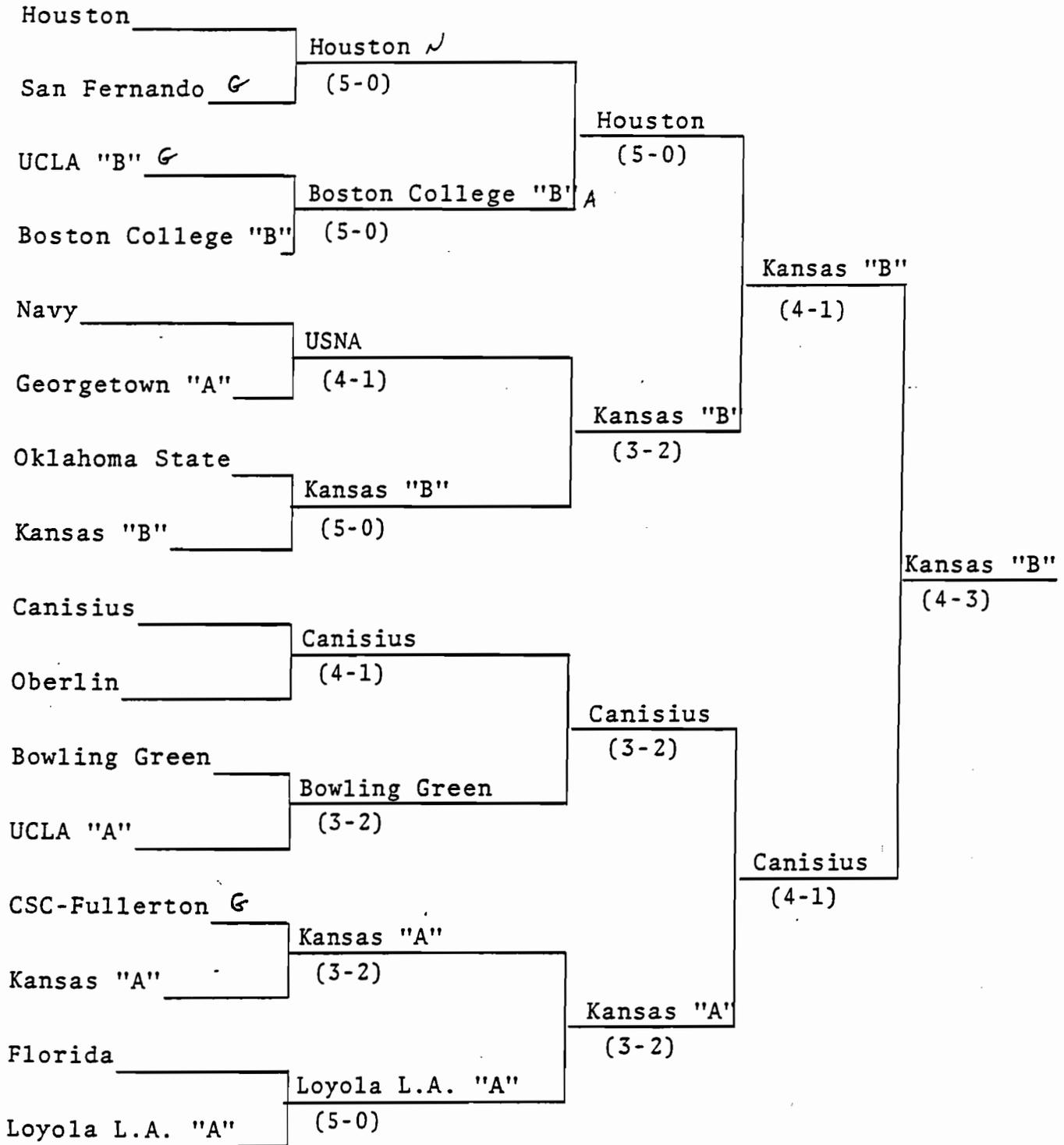


A A A A A A F F B B E B B B B C C C C C C C C C C C

TWENTY-THIRD (1969) N.D.T. ELIMINATION ROUNDS

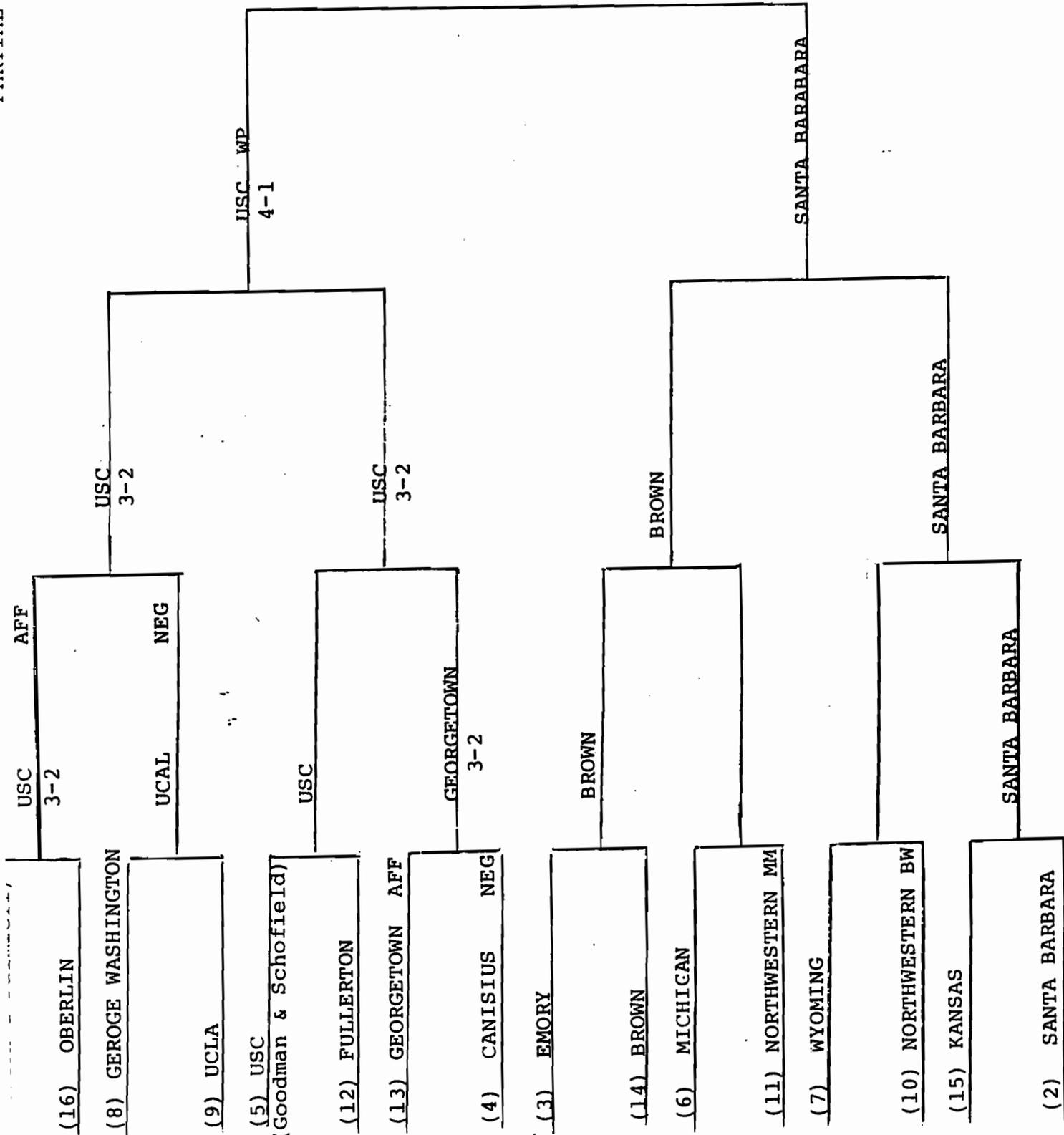


TWENTY-FOURTH (1970) N.D.T. ELIMINATION ROUNDS



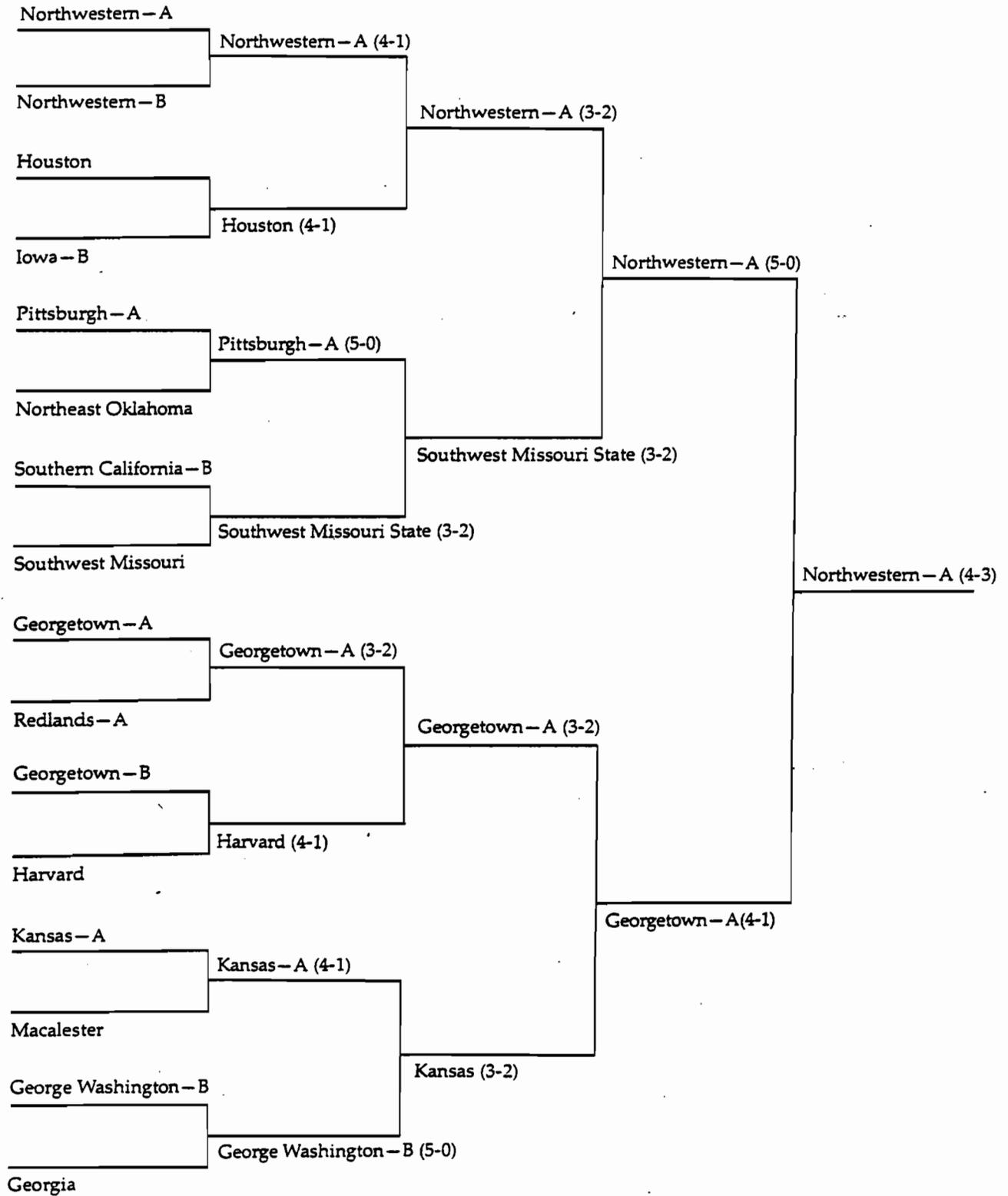
1971 ELIMINATION ROUND RESULTS

<u>1 Georgia</u>		
	<u>Georgia</u> 3-2	
<u>16 St. Anselm's</u>		<u>Georgia</u> 3-2
<u>8 North Carolina</u>		<u>North Carolina</u> 3-2
<u>9 Fullerton</u>		<u>UCLA</u> 3-2
<u>4 Wyoming</u>		
	<u>Michigan</u> 3-2	
<u>13 Michigan</u>		<u>UCLA</u> 3-2
<u>5 George Washington</u>		
	<u>UCLA</u> 3-2	
<u>12 UCLA</u>		<u>UCLA</u>
<u>6 Emory "X"</u>		
	<u>Oberlin</u> 3-2	
<u>11 Oberlin</u>		<u>Oberlin</u> 3-2
<u>5 Southern California "Q"</u>		
	<u>Southern California</u> 4-1	
<u>14 Loyola "Q"</u>		<u>Oberlin</u> 4-1
<u>7 Kansas</u>		
	<u>Kansas</u> 5-0	
<u>10 Missouri</u>		<u>Kansas</u> 3-2
<u>2 Canisius</u>		
	<u>Canisius</u> 3-2	
<u>15 Loyola "X"</u>		

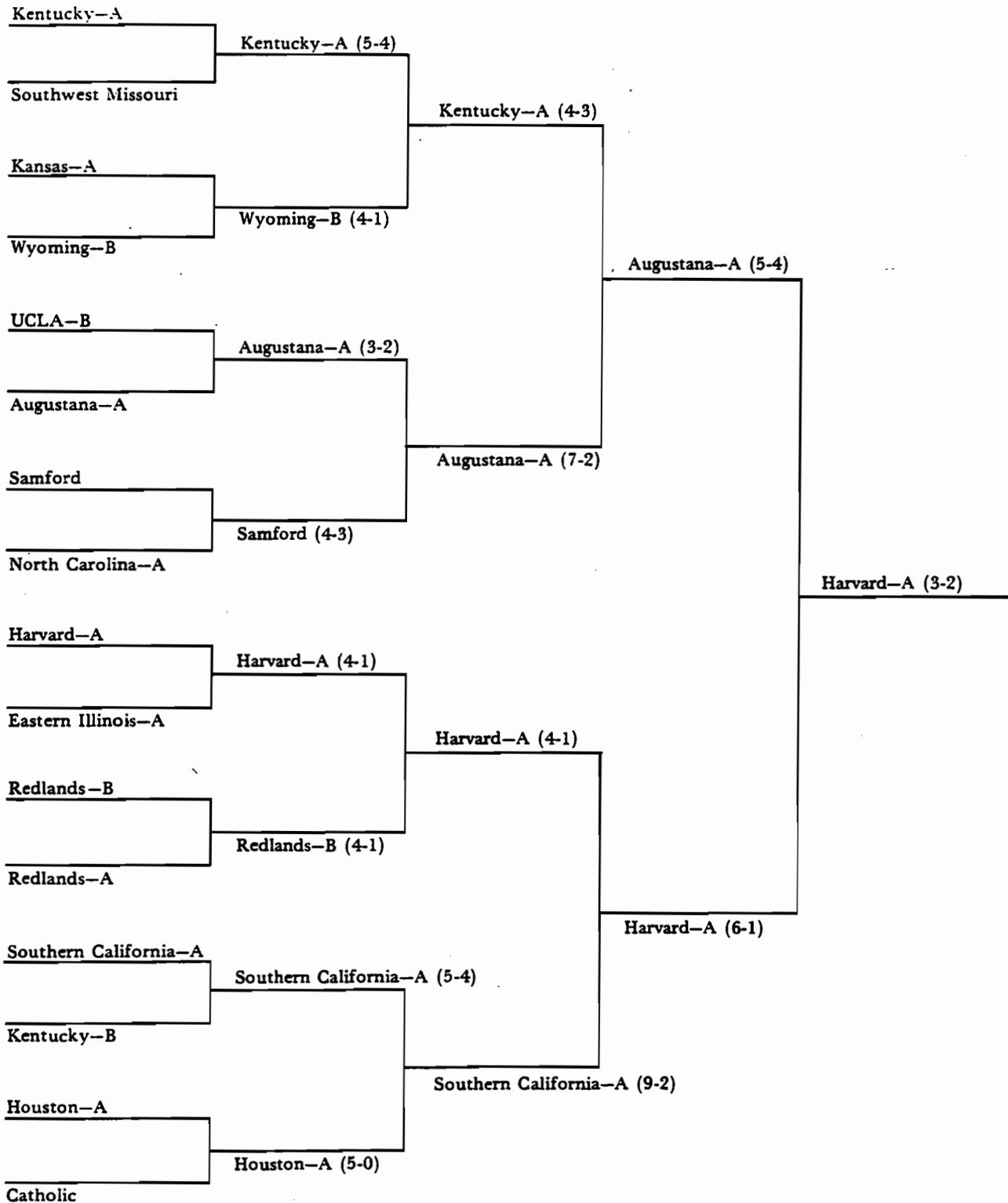


SANTA BARBARA
Mike Clough & Mike
Fernandez

Elimination Rounds

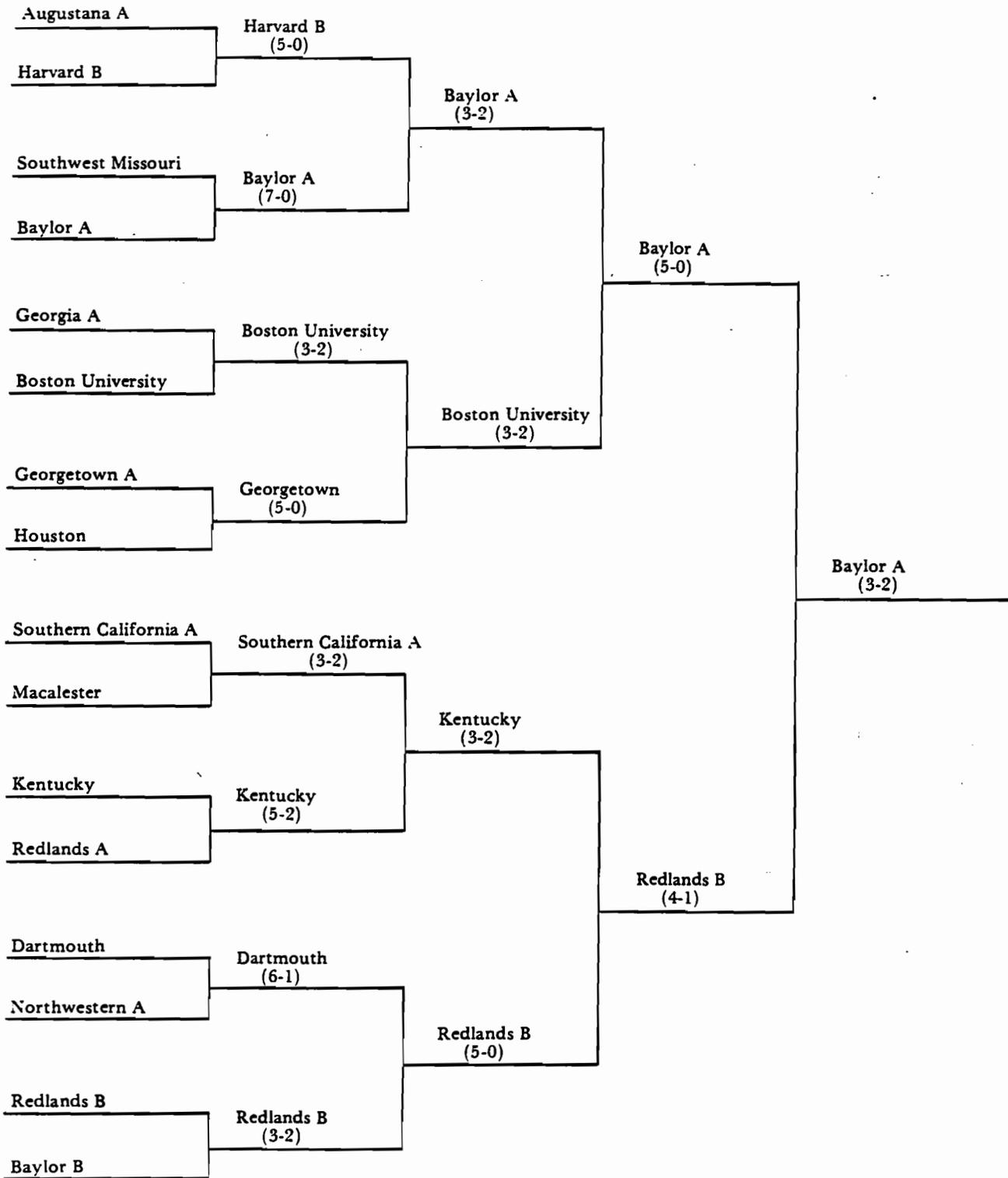


Elimination Rounds

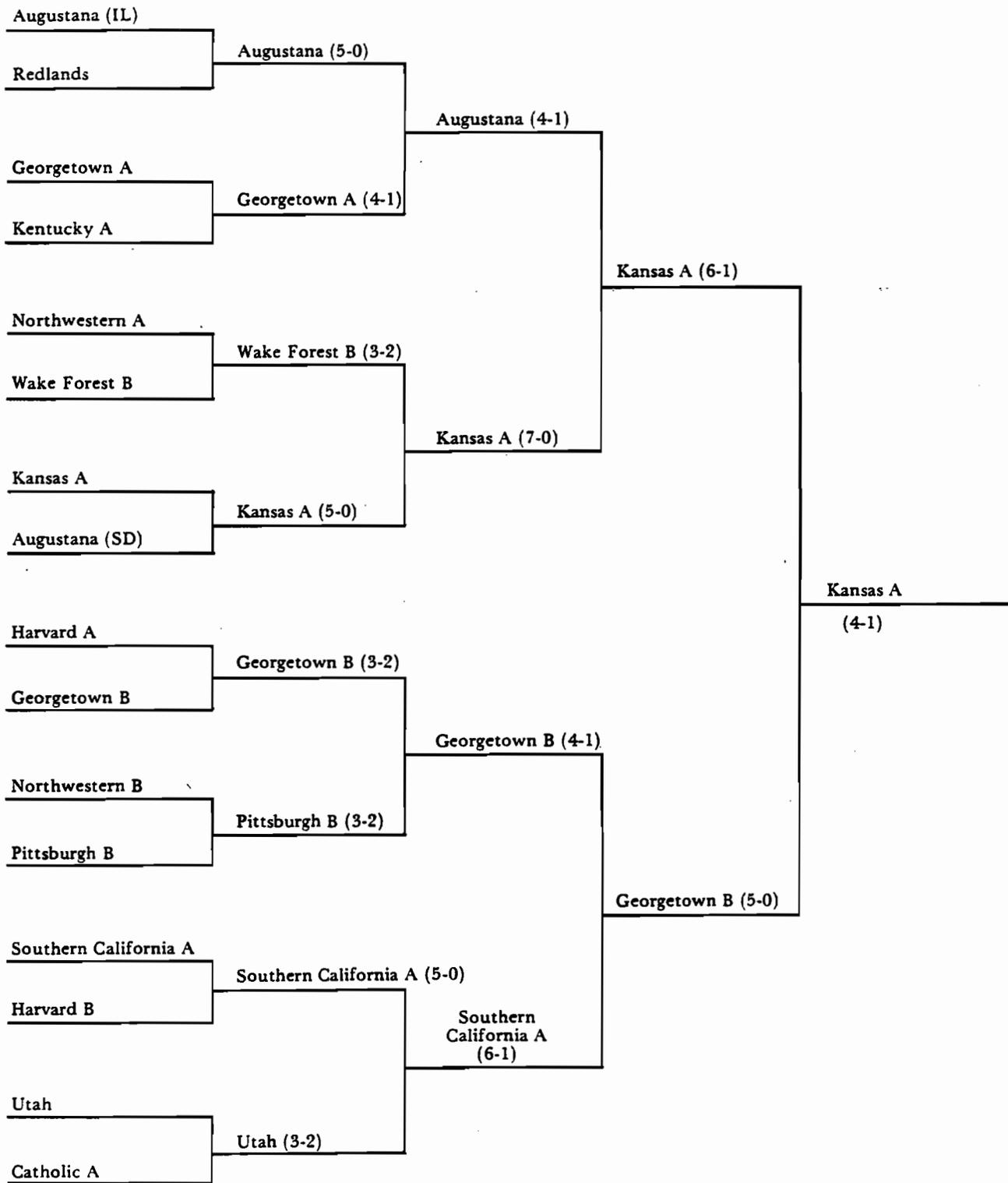


1 9 7 5


Elimination Rounds




Elimination Rounds 1976 NDT



Elimination Rounds 1977 NDT




Elimination Rounds 1978 National Debate Tournament




Elimination Rounds


1979 National Debate Tournament




ELIMINATION ROUNDS
1980 NATIONAL DEBATE TOURNAMENT




1981 NATIONAL DEBATE TOURNAMENT



1982 NATIONAL DEBATE TOURNAMENT



1983 NATIONAL DEBATE TOURNAMENT



FIRST ROUND AT-LARGE RANKINGS

1. SAMFORD UNIVERSITY	(24)
(Gardner & Walker)	
2. DARTMOUTH COLLEGE	(27)
(Jacobsohn & Lyon)	
3. GEORGETOWN UNIVERSITY	(55)
(Barrett & Snyder)	
4. NORTHWESTERN UNIVERSITY	(61)
(Sigel & Weisberg)	
5. UNIVERSITY OF KANSAS	(82)
(Sidley & Payne)	
6. DARTMOUTH COLLEGE	(91)
(Gail & Koulogeorge)	
7. HARVARD UNIVERSITY	(94.7)
(Massey & Weiner)	
8. BAYLOR UNIVERSITY	(96.9)
(Lunsford & Mackey)	
9. NORTHWESTERN UNIVERSITY	(125)
(Zeilenga & Rosensweig)	
10. LOYOLA-MARYMOUNT UNIV.	(136)
(Cotton & Thomas)	
11. UNIVERSITY OF ARIZONA	(160)
(Cohen & Goldstein)	
12. EMORY UNIVERSITY	(163)
(Brewster & Hancock)	
13. LOYOLA-MARYMOUNT UNIV.	(181)
(Panek & Sanders)	
14. EMORY UNIVERSITY	(200)
(Gregory & Robbins)	
15. AUGUSTANA COLLEGE, S.D.	(216.4)
(Leiferman & Simmons)	
16. BATES COLLEGE	(218)
(Dolley & Graham)	

ELIMINATION ROUND PARTICIPANTS

1. DARTMOUTH COLLEGE B	8-0	20	1223
(Gail & Koulogeorge)			
2. SAMFORD UNIVERSITY	7-1	19	1237
(Gardner & Walker)			
3. NORTHWESTERN UNIV. A	7-1	19	1210
(Sigel & Weisberger)			
4. DARTMOUTH COLLEGE A	6-2	19	1219
(Jacobsohn & Lyon)			
5. EMORY UNIVERSITY A	6-2	17	1200
(Brewster & Hancock)			
6. UNIV. OF KANSAS A	6-2	16	1224
(Sidley & Payne)			
7. AUGUSTANA COLLEGE A	6-2	16	1187
(Leiferman & Simmons)			
8. HARVARD UNIV. A	6-2	15	1191
(Massey & Weiner)			
9. GEORGETOWN UNIV. A	6-2	14	1222
(Barrett & Snyder)			
10. BAYLOR UNIVERSITY A	5-3	17	1213
(Lunsford & Mackey)			
11. NORTHWESTERN UNIV. B	5-3	16	1212
(Rosensweig & Zeilenga)			
12. LOYOLA-MARYMOUNT B	5-3	16	1200
(Panek & Sanders)			
13. WEST GEORGIA COLLEGE	5-3	15	1170
(Forster & Lamb)			
14. UNIV. OF LOUISVILLE A	5-3	15	1159
(Campbell & Whitehead)			
15. UNIV. OF ARIZONA A	5-3	14	1194
(Cohen & Goldstein)			
16. EMORY UNIVERSITY B	5-3	14	1193
(Gregory & Robbins)			


OUTSTANDING INDIVIDUAL SPEAKERS

1. JOHN BARRETT	625
Georgetown University	
2. LENNY GAIL	624
Dartmouth College	
3. ERIK WALKER	624
Samford University	
4. DOUG COTTON	618
Loyola-Marymount Univ.	
5. MARK GIDLEY	615
Univ. of Kansas	
ROBERT MACKEY	615
Baylor University	
7. ROBIN JACOBSON	613
Dartmouth College	
8. DAVID WEISBERGER	613
Northwestern Univ.	
9. MELONIE GARDNER	613
Samford University	
10. RODGER PAYNE	609
Univ. of Kansas	

TOPIC

RESOLVED: "That all United States military intervention into the internal affairs of any foreign nation or nations in the Western Hemisphere should be prohibited."

1984 NATIONAL DEBATE TOURNAMENT



FIRST ROUND AT-LARGE RANKINGS

1. DARTMOUTH COLLEGE (13)
(Gail & Koulogeorge)
2. HARVARD UNIVERSITY (29)
(Massey & Weiner)
3. EMORY UNIVERSITY (35)
(Brewster & Robins)
4. LOYOLA-MARYMOUNT UNIV. (56)
(Panek & Sanders)
5. NORTHWESTERN UNIVERSITY (61)
(Easton & Sigel)
6. BATES COLLEGE (77)
(Dolley & Graham)
7. GEORGETOWN UNIVERSITY (78)
(Karas & Snyder)
8. LOUISVILLE UNIVERSITY (92)
(Leiferman & Whitehead)
9. WEST GEORGIA COLLEGE (133)
(Forster & Lamb)
10. WAKE FOREST UNIVERSITY (135)
(Cheshier & Leman)
11. MACALESTER COLLEGE (140)
(Davies & Mastel)
12. UNIVERSITY OF ARIZONA (143)
(Barry & Fryar)
13. UNIVERSITY OF KENTUCKY (155)
(Mankins & Papka)
14. DARTMOUTH COLLEGE (179)
(McClintock & McGaffey)
15. UNIVERSITY OF KANSAS (188)
(Gaines & Rhaesa)
16. SAMFORD UNIVERSITY (192)
(Hall & Kontomitrass)

ELIMINATION ROUND PARTICIPANTS

1. DARTMOUTH A 8-0 24 1241
(Gail & Koulogeorge)
2. NORTHWESTERN A 7-1 17 1215
(Easton & Sigel)
3. LOUISVILLE A 6-2 18 1194
(Leiferman & Whitehead)
4. KENTUCKY A 6-2 18 1180
(Mankins & Papka)
5. HARVARD A 6-2 16 1223
(Massey & Wiener)
6. LOYOLA-MARYMOUNT A. 6-2 16 1210
(Panek & Sanders)
7. LOYOLA-MARYMOUNT B 6-2 15 1193
(Doran & Gabler)
8. EMORY UNIVERSITY B 6-2 15 1189
(Gregory & Segal)
9. UNIV. OF ARIZONA A 6-2 13 1198
(Barry & Fryar)
10. CLAREMONT-McKENNA 5-3 17 1185
(Bloom & Robertson)
11. EMORY UNIVERSITY A 5-3 16 1218
(Brewster & Robins)
12. BAYLOR UNIVERSITY B 5-3 16 1183
(Deatherage & Dyer)
13. BATES COLLEGE A 5-3 15 1193
(Dolley & Graham)
14. SUFFOLK UNIVERSITY 5-3 15 1192
(Mazure & Shanahan)
15. SO. UTAH UNIVERSITY A 5-3 15 1168
(Price & Tasso)
16. DARTMOUTH COLLEGE B 5-3 14 1191
(McClintock & McGaffey)

OUTSTANDING INDIVIDUAL SPEAKERS


1. LEONARD GAIL 630
(Dartmouth College)
2. BILL BREWSTER 618
(Emory University)
3. DOUG SIGEL 615
(Northwestern Univ.)
4. DAVID BLOOM 614
(Claremont-McKenna Coll.)
5. CINDY LEIFERMAN 611
(Louisville)
6. JONATHAN WIENER 611
(Harvard)
7. JONATHAN MASSEY 611
(Harvard)
8. MARK KOULOGEORGE 611
(Dartmouth College)
9. JOHN DORAN 607
(Loyola-Marymount Univ.)
10. TIM SANDERS 606
(Loyola-Marymount Univ.)

TOPIC


RESOLVED: "That any and all injury resulting from the disposal of hazardous waste in the United States should be the legal responsibility of the producer of that waste."

1 9 8 5


ELIMINATION ROUND RESULTS




1986 Elimination Round Results



1987 Elimination Round Results




1988 Elimination Round Results




* Michigan A and Michigan B did not debate in the quarterfinals


1989 Elimination Round Results



1990 Elimination Round Results



1991 Elimination Round Results



1992 ELIMINATION ROUND RESULTS

	1 Iowa CS-A	
16 Baylor UW-N		1 Iowa CS-A
	16 Northwestern BK-N	(5-0)
17 Northwestern BK-A	(3-2)	8 Georgetown AK-A
		(4-1)
8 Georgetown AK-A		
	8 Georgetown AK-A	
25 Georgia-N	(5-0)	8 Georgetown AK-N
		(7-0)
9 Baylor PT-A		
	24 Boston CS-N	
24 Boston CS-N	(3-2)	
		8 Georgetown AK-A
		(7-0)
	4 Redlands-A	
13 Wake Forest LR-N		4 Redlands-A
	20 Iowa GS-N	(4-1)
20 Iowa GS-A	(5-0)	4 Redlands-N
	5 Augustana LM-A	(4-1)
12 Wake Forest FG-N		21 Northwestern MS-N
	21 Northwestern MS-N	(3-2)
21 Northwestern MS-A	(4-1)	
		National Champions: Georgetown
		(6-1)
	2 Texas GM-A	
15 Harvard KT-A		15 Harvard KT-A
	15 Harvard KT-N	(5-0)
18 Pittsburgh-N	(5-0)	
		15 Harvard KT-A
	7 Texas MW-N	(7-0)
10 Wayne St AG-A		10 Wayne St AG-N
	10 Wayne St AG-A	(3-2)
23 Georgetown ST	(5-0)	
		15 Harvard KT-N
		(7-0)
	3 Dartmouth AL	
14 West Georgia-N		3 Dartmouth AL-N
	9 James Madison HL-A	(4-1)
9 James Madison HL-A	(3-2)	
		3 Dartmouth AL-N
	6 Michigan KS-A	(4-1)
11 North Carolina GR-N		6 Michigan KS-A
	11 North Carolina GR-N	(5-0)
22 Stanford-A	(5-0)	

1993 ELIMINATION ROUND RESULTS

16 Harvard GN-N	1 Dartmouth LS-N	Dartmouth LS-N (5-0)	
17 Iowa EJ-A	Iowa EJ-A (5-0)		Dartmouth LS-A (5-0)
8 Geo Mason GS-N	Geo Mason GS-N (4-1)	Texas GM-A (5-0)	
25 Boston Col-A			
9 Texas GM-A	Texas GM-A (5-0)		
24 Iowa KW-N			Dartmouth LS-A (4-1)
13 Wake Forest BO-A	4 Wayne St AG	Wayne St AG-A (ADV)	
20 Wayne St HK-N	Wayne St HK (3-2)		Wayne St. AG-N (5-0)
12 Texas BK-N	5 Georgetown MM-A	Georgetown MM-N (5-2)	
21 Michigan JS-A	Texas BK-N (3-2)		
			Dartmouth LS (5-0)
15 Trinity DH-A	2 Northwestern MT-A	Northwestern MT-N (5-0)	
18 Pittsburgh BS-N	Trinity DH-N (5-0)		Georgetown AT-A (5-0)
10 Georgetown AT-N	7 Kansas HZ-N	Georgetown AT-A (5-0)	
23 Emory HS-A	Georgetown AT-A (5-0)		
			Georgetown AT-N (4-1)
14 Wake Forest FG	3 Michigan OS-N	Wake Forest FG-A (4-1)	
19 Wake Forest PT	Wake Forest FG-A (ADV)		Wake Forest FG-N (5-0)
11 Texas MS-N	6 Dartmouth GH-A	Dartmouth GH-N (6-1)	
22 No. Iowa EG-A	No. Iowa EG-N (4-1)		

1994 ELIMINATION ROUND RESULTS

	1 Kentucky PS-N	
16 Michigan JS-N		Kentucky PS-N
	17 Wayne St. LS-A	(5-0)
17 Wayne St. LS-A	(3-2)	
		8 Wake Forest BT-N
8 Wake Forest BT-N		(4-1)
	8 Wake Forest BT-N	
25 Georgetown BM-A	(3-2)	8 Wake Forest BT-N
		(5-2)
9 George Mason DD-A		
	9 George Mason DD-A	
24 Baylor BW-N	(5-0)	
		4 Northwestern MT-A
		(5-0)
	4 Northwestern MT-A	
13 Iowa WW-N		4 Northwestern MT-A
	20 Emory RS-A	(5-0)
20 Emory RS-A	(3-2)	
		4 Northwestern MT-A
		(4-1)
	5 Wayne State AK-N	
12 Texas MS-N		5 Wayne State AK-A
	21 MWashington GM-A	(4-1)
21 MWashington GM-A	(3-2)	
		Northwestern MT
		(3-2)
	2 Harvard AK-A	
15 Kentucky RW-A		2 Harvard AK-A
	15 Kentucky RW-A	(5-0)
18 Georgia BN-N	(5-0)	
		2 Harvard AK-A
7 Emory HS-N		(4-1)
	7 Emory HS-N	
26 Wake Forest HS-A	(4-1)	
		10 Iowa EJ-N
10 Iowa EJ-N		(5-0)
	10 Iowa EJ-A	
23 Redlands BL-A	(4-1)	
		2 Harvard AK-N
		(3-2)
	3 Kansas BZ-N	
14 George Mason GS-N		3 Kansas BZ-A
	14 George Mason GS-A	(4-1)
19 Emory HM-A	(4-1)	
		3 Kansas BZ-Z
	6 Harvard HT-N	(5-2)
11 Northwestern AM-N		6 Harvard HT-N
	22 Dartmouth OW-A	(4-1)
22 Dartmouth OW-A	(3-2)	

1995 ELIMINATION ROUND RESULTS

16 Michigan DH-N 17 Baylor BS-A	1 Harvard AT-A 16 Michigan DH-N (3-2)	1 Harvard AT-A (7-0) 1 Harvard AT- N (3-2)
9 Wayne State LS-A 24 Wake Forest GO-N	8 Iowa EV-A 9 Wayne State LS-N (5-0)	9 Wayne State LS-N (6-1) 1 Harvard AT-A (4-3)
13 Iowa BR-N 20 Kansas FR-A	4 Dartmouth HW-A 13 Iowa BR-N (4-1)	4 Dartmouth HW-A (4-1) 5 Wake Forest BH-A (4-3)
12 Northwestern FJ-A 21 James Madison AG-N	5 Wake Forest BH-A 12 Northwestern FJ-N (3-2)	5 Wake Forest BH-N (5-0) Northwestern MT (3-2)
15 Wake Forest PY-A 18 Redlands BL-N	2 Dartmouth RR-A 15 Redlands BL-N (4-1)	2 Dartmouth RR-A (4-3) 7 Northwestern MT-N (4-3)
23 Liberty HL-A 10 Northwestern AM-N	7 Northwestern MT- 10 Northwestern AM-N (3-2)	7 Northwestern MT-N (Adv) 7 Northwestern MT-N (4-1)
14 Emory HM-N 19 Texas BE-A	3 Georgia BN-A 19 Texas BE-N (4-1)	19 Texas BE-N (3-2) 19 Texas BE-A (3-2)
11 Kentucky FS-A 22 George Washington BO-N	6 Harvard SS-N 11 Kentucky FS-A (5-0)	11 Kentucky FS-A (5-0)